



Ref.No/VTU/Exam/2019-2020/ 🤈 ] 🔾

#### STRICTLY CONFIDENTIAL

Date: 28-06-2021

MR.PAUL PRASANNA KUMAR, Department of MI, DR. T. THIMMAIAH INSTITUTE OF TECHNOLOGY, K.G.F. Sir/Madam,

Sub: Appointment as paper setter for JUNE-JULY 2021 EXAMINATIONS.

By the direction of the Vice-Chancellor, I am pleased to appoint you as paper setter for the subject with details as under. You are requested to accept the assignment.

Exam: B.E / B.Tech

Course / Branch: MI

Sem: 6

Subject Name: Surface Mining

Subject Code: 15MN61

No. of sets: 1

**INSTRUCTIONS TO PAPER SETTERS (CBCS 2015 SCHEME)** 

- This appointment is assigned a unique ID represented by the barcode accompanied by the ID in human readable form. The first page of the manuscript cannot be used for a different subject or by a different faculty member. In case you have to use a different first page, write the appointment ID by hand prominently.
- Typed manuscript / scheme will not be accepted. Please write down the questions LEGIBLY.
- Use only 'generally accepted' short forms. (It is difficult to decipher 'S.T.' as 'Show that'.)
- · Set TEN questions, such that TWO questions are set from EACH MODULE.Intra-module questions are to be set such that the questions should cover the entire module and further, should be answerable for the set marks. Each question will carry 16 marks.
- Questions shall be designed such that the Revised Bloom's Taxonomy (RBT) levels as mentioned in the syllabus are assessed.
- Questions shall strictly be from the university prescribed books, covering the entire syllabus. There shall be a maximum of THREE subdivisions in each question. Please avoid subdivisions, within subdivisions, for the sake of clarity. Wherever applicable, there shall be a numerical problem in each question.
- · Provide neat sketches as these figures are scanned directly from the manuscript for final printing. Sketches should be drawn in
- Explicitly indicate the figure numbers. For example, identify the figure pertaining to Q 2(c) as Fig. Q2 (c) immediately adjacent to it.
- · Whenever problems are included, make sure to give all the relevant data from the data handbook, to avoid the issue of handbooks / tables / charts etc..
- · However, if special charts, data book are required to be given, please explicitly mention the same, in the 'Instruction to the candidates', at top of the Q.P.
- Scrupulously scrutinize the question paper for its completeness (subjectcode, subject title & clarity), missing data / figure / marks allocated / repetition of entire question or part thereof & out of syllabus questions. Read the question paper meticulously and seal it in the appropriate barcode cover enclosed, before sending it to the university.
- Furnish the scheme & solutions, in the enclosed sheet meant for it & seal it in the appropriate cover. Indicate boldly the final answers for all numerical problems.
- · A question paper without "Scheme & Solution" is liable for rejection.
- Ensure that the manuscript of the question paper, along with scheme & solution, reaches the undersigned, by Registered post on or before the expiry of the date mentioned above.
- Ensure that you personally destroy the rough draft & other material used to prepare the manuscript. No part of the manuscript or the full version should be retained in any form.
- · In case, you are unable to accept the assignment, please return all enclosures to the undersigned by return of post, with valid reasons for not accepting it.

Thanking You,

Yours sincerely,

Registrar (Evaluation)

Encls:

1.Copy of the syllabus.

3.Inner cover for the manuscript.

5.Inner cover for the scheme & solution.

7.Scheme & solution sheet.

2. Manuscript sheets

4.Outer barcode cover for QP manuscript & scheme.





Ref.No/VTU/Exam/2019-2020/

STRICTLY CONFIDENTIAL

Date: 20-05-2020

DR.SUBHA RANJAN PAUL, Department of MI, DR. T. THIMMAIAH INSTITUTE OF TECHNOLOGY, K.G.F. Sir/Madam

Sub: Appointment as paper setter for JUNE-JULY 2020 EXAMINATIONS.

By the direction of the Vice-Chancellor, I am pleased to appoint you as paper setter for the subject with details as under.

You are requested to accept the assignment

You are requested to accept the assignment.

Exam: B.E / B.Tech

Course / Branch: MI

Sem: 6

Subject Name: SURFACE MINING

Subject Code: 17MN62

No. of sets: 1

To be submitted before: 10-06-2020

INSTRUCTIONS TO PAPER SETTERS (CBCS 2017 SCHEME)

• This appointment is assigned a unique ID represented by the barcode accompanied by the ID in human readable form. The first page of the manuscript cannot be used for a different subject or by a different faculty member. In case you have to use a different first page, write the appointment ID by hand prominently.

- Typed manuscript / scheme will not be accepted. Please write down the questions LEGIBLY.
- Use only 'generally accepted' short forms. (It is difficult to decipher 'S.T.' as 'Show that'.)
- Set TEN questions, such that TWO questions are set from EACH MODULE. Intra-module questions are to be set such that the questions should cover the entire module and further, should be answerable for the set marks. Each question will carry 20
- Questions shall be designed such that the Revised Bloom's Taxonomy (RBT) levels as mentioned in the syllabus are assessed.
- Questions shall strictly be from the university prescribed books, covering the entire syllabus. There shall be a maximum of THREE subdivisions in each question. Please avoid subdivisions, within subdivisions, for the sake of clarity. Wherever applicable, there shall be a numerical problem in each question.
- Provide neat sketches as these figures are scanned directly from the manuscript for final printing. Sketches should be drawn in
- Explicitly indicate the figure numbers. For example, identify the figure pertaining to Q 2(c) as Fig. Q2 (c) immediately adjacent to it.
- Explicitly indicate the lighter numbers. For example, locally distinguished the data handbook, to avoid the issue of
- handbooks / tables / charts etc..

  However, if special charts, data book are required to be given, please explicitly mention the same, in the 'Instruction to the
- candidates', at top or the Q.P.

   Scrupulously scrutinize the question paper for its completeness (subjectcode, subject title & clarity), missing data / figure / marks Scrupulously scrutinize the question paper for its completeness (subjectors), missing data / figure / marks allocated / repetition of entire question or part thereof & out of syllabus questions. Read the question paper meticulously and seal
- it in the appropriate barcode cover enclosed, before sending it to the units....,

   Furnish the scheme & solutions, in the enclosed sheet meant for it & seal it in the appropriate cover. Indicate boldly the final
- A question paper without "Scheme & Solution" is liable for rejection.
   Ensure that the manuscript of the question paper, along with scheme & solution, reaches the undersigned, by Registered post on or before the expiry of the date mentioned above.

  • Ensure that you personally destroy the rough draft & other material used to prepare the manuscript. No part of the
- manuscript or the full version should be retained in any form.

  In case, you are unable to accept the assignment, please return all enclosures to the undersigned by return of post, with valid

Registrar (Evaluation)

Encls:

1.Copy of the syllabus.

3.Inner cover for the manuscript.

5.Inner cover for the scheme & solution.

7.Scheme & solution sheet.

Manuscript sheets
 A.Outer barcode cover for QP manuscript & scheme.



# ವಿಶ್ವೇಶ್ವರಯ್ಯ ತಾಂತ್ರಿಕ ವಿಶ್ವವಿದ್ಯಾಲಯ, ಬೆ<sub>ಆಗಾವಿ.</sub> ಕರ್ನಾಟಕ, ಭಾರತ VARAYA TECHNOLOGICAL UNIVERSITY, AGAVI. KARNATAKA, INDIA



Ref.No/VTU/Exam/2019-2020/ | |

STRICTLY CONFIDENTIAL

Date: 20-05-2020

DR.SUBHA RANJAN PAUL, Department of MI, DR. T. THIMMAIAH INSTITUTE OF TECHNOLOGY, K.G.F.

Sub : Appointment as paper setter for JUNE-JULY 2020 EXAMINATIONS.

By the direction of the Vice-Chancellor, I am pleased to appoint you as paper setter for the subject with details as under

You are requested to accept the assignment.

Exam: B.E / B.Tech

Course / Branch: MI

Sem: 6

Subject Name: Mineral locessing & Fuel Technology.

Subject Code: 15MN62

No. of sets: 1

To be submitted before: 10-06-2020

# INSTRUCTIONS TO PAPER SETTERS (CBCS 2015 SCHEME)

- This appointment is assigned a unique ID represented by the barcode accompanied by the ID in human readable form. The first page of the manuscript cannot be used for a different subject or by a different faculty member. In case you have to use a different first page, write the appointment ID by hand prominently.
- Typed manuscript / scheme will not be accepted. Please write down the questions LEGIBLY.
- Use only 'generally accepted' short forms. (It is difficult to decipher 'S.T.' as 'Show that'.)
- . Set TEN questions, such that TWO questions are set from EACH MODULE.Intra-module questions are to be set such that the questions should cover the entire module and further, should be answerable for the set marks. Each question will carry 16
- Questions shall be designed such that the Revised Bloom's Taxonomy (RBT) levels as mentioned in the syllabus are assessed.
- Questions shall strictly be from the university prescribed books, covering the entire syllabus. There shall be a maximum of THREE subdivisions in each question. Please avoid subdivisions, within subdivisions, for the sake of clarity. Wherever applicable, there shall be a numerical problem in each question.
- Provide neat sketches as these figures are scanned directly from the manuscript for final printing. Sketches should be drawn in black ink only.
- Explicitly indicate the figure numbers. For example, identify the figure pertaining to Q 2(c) as Fig. Q2 (c) immediately adjacent to it.
- Whenever problems are included, make sure to give all the relevant data from the data handbook, to avoid the issue of handbooks / tables / charts etc..
- However, if special charts, data book are required to be given, please explicitly mention the same, in the 'Instruction to the candidates', at top of the Q.P.
- Scrupulously scrutinize the question paper for its completeness (subjectcode, subject title & clarity), missing data / figure / marks allocated / repetition of entire question or part thereof & out of syllabus questions. Read the question paper meticulously and seal it in the appropriate barcode cover enclosed, before sending it to the university,
- Furnish the scheme & solutions, in the enclosed sheet meant for it & seal it in the appropriate cover, Indicate boldly the final answers for all numerical problems.
- A question paper without "Scheme & Solution" is liable for rejection.
- Ensure that the manuscript of the question paper, along with scheme & solution, reaches the undersigned, by Registered post on or before the expiry of the date mentioned above.
- Ensure that you personally destroy the rough draft & other material used to prepare the manuscript. No part of the manuscript or the full version should be retained in any form.
- In case, you are unable to accept the assignment, please return all enclosures to the undersigned by return of post, with valid Thanking You,

Registrar (Evaluation)

Encla:

1.Copy of the syllabus.

3.Inner cover for the manuscript.

5.Inner cover for the scheme & solution.

7.Scheme & solution sheet.

2.Manuscript sheets

6.Remuneration bill

2.Manuscript
4.Outer barcode cover for Qp manuscript & scheme.





Ref.No/VTU/Exam/2018-2019/2046

# STRICTLY CONFIDENTIAL

Date: 25-09-2019

DR.SUBHA RANJAN PAUL, Department of MI, DR. T. THIMMAIAH INSTITUTE OF TECHNOLOGY, K.G.F.

Sir/Madam.

Sub: Appointment as paper setter for DEC-JAN 2020 EXAMINATIONS.

By the direction of the Vice-Chancellor, I am pleased to appoint you as paper setter for the subject with details as under.

You are requested to accept the assignment.

Exam: B.E / B.Tech

Course / Branch: MI

Sem: 6

Subject Name: Mineral locessing & Fuel Technology.

Subject Code: 15MN62

No. of sets: 1

To be submitted before: 12-10-2019

# INSTRUCTIONS TO PAPER SETTERS (CBCS 2015 SCHEME)

- This appointment is assigned a unique ID represented by the barcode accompanied by the ID in human readable form. The first page of the manuscript cannot be used for a different subject or by a different faculty member. In case you have to use a different first page, write the appointment ID by hand prominently.
- Typed manuscript / scheme will not be accepted. Please write down the questions LEGIBLY.
- Use only 'generally accepted' short forms. (It is difficult to decipher 'S.T.' as 'Show that'.)
- · Set TEN questions, such that TWO questions are set from EACH MODULE.Intra-module questions are to be set such that the questions should cover the entire module and further, should be answerable for the set marks. Each question will carry 16 marks.
- Questions shall be designed such that the Revised Bloom's Taxonomy (RBT) levels as mentioned in the syllabus are assessed.
- · Questions shall strictly be from the university prescribed books, covering the entire syllabus. There shall be a maximum of THREE subdivisions in each question. Please avoid subdivisions, within subdivisions, for the sake of clarity. Wherever applicable, there shall be a numerical problem in each question.
- · Provide neat sketches as these figures are scanned directly from the manuscript for final printing. Sketches should be drawn in black ink only.
- Explicitly indicate the figure numbers. For example, identify the figure pertaining to Q 2(c) as Fig. Q2 (c) immediately adjacent to it.
- Whenever problems are included, make sure to give all the relevant data from the data handbook, to avoid the issue of handbooks / tables / charts etc..
- However, if special charts, data book are required to be given, please explicitly mention the same, in the 'Instruction to the candidates', at top of the Q.P.
- Scrupulously scrutinize the question paper for its completeness (subjectcode, subject title & clarity), missing data / figure / marks Scrupulously scrutinize the question paper for its compositions. Read the question paper meticulously and seal allocated / repetition of entire question or part thereof & out of syllabus questions. Read the question paper meticulously and seal it in the appropriate barcode cover enclosed, before sending it to the university.
- it in the appropriate barcode cover enclosed, before sending it is the appropriate cover. Indicate boldly the final answers for all numerical problems.
- A question paper without "Scheme & Solution" is liable for rejection.
   Ensure that the manuscript of the question paper, along with scheme & solution, reaches the undersigned, by Registered
- post on or before the expiry of the date mentioned above.

   Ensure that you personally destroy the rough draft & other material used to prepare the manuscript. No part of the
- manuscript or the full version should be retained in any form.

  In case, you are unable to accept the assignment, please return all enclosures to the undersigned by return of post, with valid Thanking You,

Yours sincerely,

Encis:

Copy of the syllabus.

3.Inner cover for the manuscript.

5.Inner cover for the scheme & solution.

7.Scheme & solution sheet.

2.Manuscript sheets

2.Manuscript sheets
 4.Outer barcode cover for QP manuscript & scheme.





Ref.No/VTU/Exam/2018-2019/2046

STRICTLY CONFIDENTIAL

Date: 24-09-2019

DR.SUBHA RANJAN PAUL, Department of MI, DR. T. THIMMAIAH INSTITUTE OF TECHNOLOGY, K.G.F.

Sub : Appointment as paper setter for DEC-JAN 2020 EXAMINATIONS.

By the direction of the Vice-Chancellor, I am pleased to appoint you as paper setter for the subject with details as under. You are requested to accept the assignment.

Exam: B.E / B.Tech

Course / Branch: MI

Sem: 3

Subject Name: Elements of Mining Engineering

Subject Code: 18MN32

No. of sets: 1

To be submitted before: 12-10-2019

## INSTRUCTIONS TO PAPER SETTERS

- This appointment is assigned a unique ID represented by the barcode accompanied by the ID in human readable form. The first page of the manuscript cannot be used for a different subject or by a different faculty member. In case you have to use a different first page, write the appointment ID by hand prominently.
- Typed manuscript / scheme will not be accepted. Please write down the questions LEGIBLY.
- . Use only 'generally accepted' short forms. (It is difficult to decipher 'S.T.' as 'Show that'.)
- Set TEN questions, such that TWO questions are set from EACH MODULE. Intra-module questions are to be set such that the questions should cover the entire module and further, should be answerable for the set marks. Each question will carry 20
- Questions shall be designed such that the Revised Bloom's Taxonomy (RBT) levels as mentioned in the syllabus are assessed.
- Questions shall strictly be from the university prescribed books, covering the entire syllabus. There shall be a maximum of THREE subdivisions in each question. Please avoid subdivisions, within subdivisions, for the sake of clarity. Wherever applicable, there shall be a numerical problem in each question.
- Provide neat sketches as these figures are scanned directly from the manuscript for final printing. Sketches should be drawn in
- Explicitly indicate the figure numbers. For example, identify the figure pertaining to Q 2(c) as Fig. Q2 (c) immediately adjacent to it.
- Whenever problems are included, make sure to give all the relevant data from the data handbook, to avoid the issue of
- However, if special charts, data book are required to be given, please explicitly mention the same, in the 'Instruction to the
- Scrupulously scrutinize the question paper for its completeness (subjectcode, subject title & clarity), missing data / figure / marks allocated / constitutions. allocated / repetition of entire question or part thereof & out of syllabus questions. Read the question paper meticulously and seal it in the appropriate barcode cover enclosed, before sending it to the university.
- Furnish the scheme & solutions, in the enclosed sheet meant for it & seal it in the appropriate cover. Indicate boldly the final answers for all numerical problems.
- A question paper without "Scheme & Solution" is liable for rejection. Ensure that the manuscript of the question paper, along with scheme & solution, reaches the undersigned, by Registered post on or before the control of the scheme of the post on or before the expiry of the date mentioned above.
- Ensure that you personally destroy the rough draft & other material page to prepare the manuscript. No part of the manuscript or the full version should be retained in any form.
- In case, you are unable to accept the assignment, please return all enclosures to the undersigned by return of post, with valid reasons for not accepting it. Thanking You.

6.Remuneration bill

Yours sincerely.

Registrar (Evaluation)

2.Manuscript sheets for Qp manuscript & scheme.

Encis:

1.Copy of the syllabus.

3.Inner cover for the manuscript.

5.Inner cover for the scheme & solution.

7.Scheme & solution sheet.





Ref.No/VTU/Exam/2018-2019/ 204-6

STRICTLY CONFIDENTIAL

Date: 24-09-2019

SUBHA RANJAN PAUL, DR TTHIMMAIAH INSTITUTUTE OF TECHNOLOGY Sir/Madam.

Sub: Appointment as paper setter for DEC-JAN 2020 EXAMINATIONS.

By the direction of the Vice-Chancellor, I am pleased to appoint you as paper setter for the subject with details as under You are requested to accept the assignment.

Exam: B.E / B.Tech

Course / Branch

Sem: 5

Subject Name: Mineral Economics

Subject Code: 17MN551

No. of sets: 1

To be submitted before: 12-10-2019

INSTRUCTIONS TO PAPER SETTERS (CBCS 2017 SCHEME)

- . This appointment is assigned a unique ID represented by the barcode accompanied by the ID in human readable form. The first page of the manuscript cannot be used for a different subject or by a different faculty member. In case you have to use a different first page, write the appointment ID by hand prominently.
- Typed manuscript I scheme will not be accepted. Please write down the questions LEGIBLY.
- Use only 'generally accepted' short forms. (It is difficult to decipher 'S.T.' as 'Show that'.)
- . Set TEN questions, such that TWO questions are set from EACH MODULE. Intra-module questions are to be set such that the questions should cover the entire module and further, should be answerable for the set marks. Each question will carry 20 marks.
- Questions shall be designed such that the Revised Bloom's Taxonomy (RBT) levels as mentioned in the syllabus are assessed.
- Questions shall strictly be from the university prescribed books, covering the entire syllabus. There shall be a maximum of THREE subdivisions in each question. Please avoid subdivisions, within subdivisions, for the sake of clarity. Wherever applicable, there shall be a numerical problem in each question.
- Provide neat sketches as these figures are scanned directly from the manuscript for final printing. Sketches should be drawn in
- Explicitly indicate the figure numbers. For example, identify the figure pertaining to Q 2(c) as Fig. Q2 (c) immediately adjacent to it.
- Whenever problems are included, make sure to give all the relevant data from the data handbook, to avoid the issue of handbooks / tables / charts etc..
- However, if special charts, data book are required to be given, please explicitly mention the same, in the 'Instruction to the candidates', at top of the Q.P.
- candidates', at top of the Q.P.

   Scrupulously scrutinize the question paper for its completeness (subjectcode, subject title & clarity), missing data / figure / marks Scrupulously scrutinize the question paper for its completeness (355) allocated / repetition of entire question or part thereof & out of syllabus questions. Read the question paper meticulously and seal it in the appropriate cover enclosed, before sending it to the university.
- it in the appropriate cover enclosed, before sending it to the university.

   Furnish the scheme & solutions, in the enclosed sheet meant for it & seal it in the appropriate cover. Indicate boldly the final answers for all numerical problems.
- A question paper without "Scheme & Solution" is liable for rejection.
- A question paper without "Scheme & Solution" is liable for rejection.
   Ensure that the manuscript of the question paper, along with scheme & solution, reaches the undersigned, by Registered
- post on or before the expiry of the date mentioned above.

   Ensure that you personally destroy the rough draft & other material used to prepare the manuscript. No part of the
- manuscript or the full version should be retained in any form.

  In case, you are unable to accept the assignment, please return all enclosures to the undersigned by return of post, with valid reasons for not accepting it.

Thanking You,

Yours sincerely.

Registrar (Evaluation)

#### Encis:

- 1. Copy of the syllabus.
- 3.Inner cover for the manuscript.
- 5 Inner cover for the scheme & solution.
- 7.Scheme & solution sheet.

2.Manuscript sheets 2.Manuscript she cover for QP manuscript & scheme. 6.Remuneration bill.





Ref.No/VTU/Exam/2018-2019/ 2046

STRICTLY CONFIDENTIAL

Date: 25-09-2019

MR.PAUL PRASANNA KUMAR, Department of MI, DR. T. THIMMAIAH INSTITUTE OF TECHNOLOGY, K.G.F.

Sub: Appointment as paper setter for DEC-JAN 2020 EXAMINATIONS.

By the direction of the Vice-Chancellor, I am pleased to appoint you as paper setter for the subject with details as under. You are requested to accept the assignment.

Exam: B.E / B.Tech

Course / Branch: MI

Sem: 6

Subject Name: Surface Mining

Subject Code: 15MN61

No. of sets: 1

To be submitted before: 12-10-2019

**INSTRUCTIONS TO PAPER SETTERS (CBCS 2015 SCHEME)** 

- This appointment is assigned a unique ID represented by the barcode accompanied by the ID in human readable form. The first page of the manuscript cannot be used for a different subject or by a different faculty member. In case you have to use a different first page, write the appointment ID by hand prominently.
- Typed manuscript / scheme will not be accepted. Please write down the questions LEGIBLY.
- Use only 'generally accepted' short forms. (It is difficult to decipher 'S.T.' as 'Show that'.)
- Set TEN questions, such that TWO questions are set from EACH MODULE.Intra-module questions are to be set such that the questions should cover the entire module and further, should be answerable for the set marks. Each question will carry 16
- Questions shall be designed such that the Revised Bloom's Taxonomy (RBT) levels as mentioned in the syllabus are assessed.
- Questions shall strictly be from the university prescribed books, covering the entire syllabus. There shall be a maximum of THREE subdivisions in each question. Please avoid subdivisions, within subdivisions, for the sake of clarity. Wherever applicable, there shall be a numerical problem in each question.
- · Provide neat sketches as these figures are scanned directly from the manuscript for final printing. Sketches should be drawn in black ink only.
- Explicitly indicate the figure numbers. For example, identify the figure pertaining to Q 2(c) as Fig. Q2 (c) immediately adjacent to it.
- . Whenever problems are included, make sure to give all the relevant data from the data handbook, to avoid the issue of handbooks / tables / charts etc..
- · However, if special charts, data book are required to be given, please explicitly mention the same, in the 'Instruction to the candidates', at top of the Q.P.
- · Scrupulously scrutinize the question paper for its completeness (subjectcode, subject title & clarity), missing data / figure / marks allocated / repetition of entire question or part thereof & out of syllabus questions. Read the question paper meticulously and seal it in the appropriate barcode cover enclosed, before sending it to the university.
- · Furnish the scheme & solutions, in the enclosed sheet meant for it & seal it in the appropriate cover. Indicate boldly the final answers for all numerical problems.
- A question paper without "Scheme & Solution" is liable for rejection.
- Ensure that the manuscript of the question paper, along with scheme & solution, reaches the undersigned, by Registered post on or before the expiry of the date mentioned above.
- . Ensure that you personally destroy the rough draft & other material used to prepare the manuscript. No part of the manuscript or the full version should be retained in any form.
- In case, you are unable to accept the assignment, please return all enclosures to the undersigned by return of post, with valid reasons for not accepting it.

Thanking You,

Yours sincerely

Registrar (Evaluation)

Encls:

Copy of the syllabus.

3.Inner cover for the manuscript.

5.Inner cover for the scheme & solution.

7.Scheme & solution sheet.

2.Manuscript sheets

4. Outer barcode cover for QP manuscript & scheme.





Ref.No/VTU/Exam/2018-2019/ 204-6

#### STRICTLY CONFIDENTIAL

Date: 25-09-2019

MR.PAUL PRASANNA KUMAR, Department of MI, DR. T. THIMMAIAH INSTITUTE OF TECHNOLOGY, K.G.F. Sir/Madam,

Sub: Appointment as paper setter for DEC-JAN 2020 EXAMINATIONS.

By the direction of the Vice-Chancellor, I am pleased to appoint you as paper setter for the subject with details as under. You are requested to accept the assignment.

Exam: B.E / B.Tech

Course / Branch: MI

Sem: 6

Subject Name: Mineral locessing & Fuel Technology

Subject Code: 15MN62

No. of sets: 1

To be submitted before: 12-10-2019

#### **INSTRUCTIONS TO PAPER SETTERS (CBCS 2015 SCHEME)**

- This appointment is assigned a unique ID represented by the barcode accompanied by the ID in human readable form.
   The first page of the manuscript cannot be used for a different subject or by a different faculty member. In case you have to use a different first page, write the appointment ID by hand prominently.
- Typed manuscript / scheme will not be accepted. Please write down the questions LEGIBLY.
- Use only 'generally accepted' short forms. (It is difficult to decipher 'S.T.' as 'Show that'.)
- Set TEN questions, such that TWO questions are set from EACH MODULE.Intra-module questions are to be set such that the
  questions should cover the entire module and further, should be answerable for the set marks.Each question will carry 16
  marks.
- Questions shall be designed such that the Revised Bloom's Taxonomy (RBT) levels as mentioned in the syllabus are assessed.
- Questions shall strictly be from the university prescribed books, covering the entire syllabus. There shall be a maximum of THREE subdivisions in each question. Please avoid subdivisions, within subdivisions, for the sake of clarity. Wherever applicable, there shall be a numerical problem in each question.
- Provide neat sketches as these figures are scanned directly from the manuscript for final printing. Sketches should be drawn in black ink only.
- Explicitly indicate the figure numbers. For example, identify the figure pertaining to Q 2(c) as Fig. Q2 (c) immediately adjacent to it.
- Whenever problems are included, make sure to give all the relevant data from the data handbook, to avoid the issue of handbooks / tables / charts etc..
- However, if special charts, data book are required to be given, please explicitly mention the same, in the 'Instruction to the candidates', at top of the Q.P.
- Scrupulously scrutinize the question paper for its completeness (subjectcode, subject title & clarity), missing data / figure / marks
  allocated / repetition of entire question or part thereof & out of syllabus questions. Read the question paper meticulously and seal
  it in the appropriate barcode cover enclosed, before sending it to the university.
- Furnish the scheme & solutions, in the enclosed sheet meant for it & seal it in the appropriate cover. Indicate boldly the final
  answers for all numerical problems.
- . A question paper without "Scheme & Solution" is liable for rejection.
- Ensure that the manuscript of the question paper, along with scheme & solution, reaches the undersigned, by Registered post on or before the expiry of the date mentioned above.
- Ensure that you personally destroy the rough draft & other material used to prepare the manuscript. No part of the manuscript or the full version should be retained in any form.
- In case, you are unable to accept the assignment, please return all enclosures to the undersigned by return of post, with valid reasons for not accepting it.

Thanking You,

Yours sincerely,

Registrar (Evaluation)

Encls:

1.Copy of the syllabus.

3.Inner cover for the manuscript.

5.Inner cover for the scheme & solution.

7.Scheme & solution sheet.

2.Manuscript sheets

4. Outer barcode cover for QP manuscript & scheme.





Ref.No/VTU/Exam/2018-2019/ 2046

STRICTLY CONFIDENTIAL

Date: 24-09-2019

MR.PAUL PRASANNA KUMAR, Department of MI, DR. T. THIMMAIAH INSTITUTE OF TECHNOLOGY, K.G.F. Sir/Madam.

Sub: Appointment as paper setter for DEC-JAN 2020 EXAMINATIONS.

By the direction of the Vice-Chancellor, I am pleased to appoint you as paper setter for the subject with details as under. You are requested to accept the assignment.

Exam: B.E / B.Tech

Course / Branch: MI

Sem: 7

Subject Name: Computer Application in Mining

Subject Code: 15MN73

No. of sets: 1

To be submitted before: 12-10-2019

## **INSTRUCTIONS TO PAPER SETTERS (CBCS 2015 SCHEME)**

- This appointment is assigned a unique ID represented by the barcode accompanied by the ID in human readable form. The first page of the manuscript cannot be used for a different subject or by a different faculty member. In case you have to use a different first page, write the appointment ID by hand prominently.
- Typed manuscript / scheme will not be accepted. Please write down the questions LEGIBLY.
- Use only 'generally accepted' short forms. (It is difficult to decipher 'S.T.' as 'Show that'.)
- Set TEN questions, such that TWO questions are set from EACH MODULE.Intra-module questions are to be set such that the questions should cover the entire module and further, should be answerable for the set marks. Each question will carry 16 marks.
- Questions shall be designed such that the Revised Bloom's Taxonomy (RBT) levels as mentioned in the syllabus are assessed.
- Questions shall strictly be from the university prescribed books, covering the entire syllabus. There shall be a maximum of THREE subdivisions in each question. Please avoid subdivisions, within subdivisions, for the sake of clarity. Wherever applicable, there shall be a numerical problem in each question.
- · Provide neat sketches as these figures are scanned directly from the manuscript for final printing. Sketches should be drawn in black ink only.
- Explicitly indicate the figure numbers. For example, identify the figure pertaining to Q 2(c) as Fig. Q2 (c) immediately adjacent to it.
- Whenever problems are included, make sure to give all the relevant data from the data handbook, to avoid the issue of handbooks / tables / charts etc...
- · Hewever, if special charts, data book are required to be given, please explicitly mention the same, in the 'Instruction to the candidates', at top of the Q.P.
- · Scrupulously scrutinize the question paper for its completeness (subjectcode, subject title & clarity), missing data / figure / marks allocated / repetition of entire question or part thereof & out of syllabus questions. Read the question paper meticulously and seal it in the appropriate barcode cover enclosed, before sending it to the university.
- Furnish the scheme & solutions, in the enclosed sheet meant for it & seal it in the appropriate cover. Indicate boldly the final answers for all numerical problems.
- A question paper without "Scheme & Solution" is liable for rejection.
- . Ensure that the manuscript of the question paper, along with scheme & solution, reaches the undersigned, by Registered post on or before the expiry of the date mentioned above.
- . Ensure that you personally destroy the rough draft & other material used to prepare the manuscript. No part of the manuscript or the full version should be retained in any form.
- . In case, you are unable to accept the assignment, please return all enclosures to the undersigned by return of post, with valid reasons for not accepting it.

Thanking You,

Yours sincerely.

Registrar (Evaluation)

Encls:

1.Copy of the syllabus.

3.Inner cover for the manuscript.

5.Inner cover for the scheme & solution.

7.Scheme & solution sheet.

2. Manuscript sheets

4.Outer barcode cover for QP manuscript & scheme.





Ref.No/VTU/Exam/2018-2019/ 2046 STRICTLY CONFIDENTIAL

Date: 25-09-2019

MR.PAUL PRASANNA KUMAR, Department of MI, DR. T. THIMMAIAH INSTITUTE OF TECHNOLOGY, K.G.F.

Sub: Appointment as paper setter for DEC-JAN 2020 EXAMINATIONS.

By the direction of the Vice-Chancellor, I am pleased to appoint you as paper setter for the subject with details as under. You are requested to accept the assignment.

Exam: B.E / B.Tech

Course / Branch: MI

Sem: 4

Subject Name: Mine Mechanization-I

Subject Code: 15MN44

No. of sets: 1

To be submitted before: 12-10-2019

- **INSTRUCTIONS TO PAPER SETTERS** (CBCS 2015 SCHEME)
- This appointment is assigned a unique ID represented by the barcode accompanied by the ID in human readable form. The first page of the manuscript cannot be used for a different subject or by a different faculty member. In case you have to use a different first page, write the appointment ID by hand prominently.
- Typed manuscript / scheme will not be accepted. Please write down the questions LEGIBLY.
- Use only 'generally accepted' short forms. (It is difficult to decipher 'S.T.' as 'Show that'.)
- Set TEN questions, such that TWO questions are set from EACH MODULE.Intra-module questions are to be set such that the questions should cover the entire module and further, should be answerable for the set marks. Each question will carry 16
- Questions shall be designed such that the Revised Bloom's Taxonomy (RBT) levels as mentioned in the syllabus are assessed.
- Questions shall strictly be from the university prescribed books, covering the entire syllabus. There shall be a maximum of THREE subdivisions in each question. Please avoid subdivisions, within subdivisions, for the sake of clarity. Wherever applicable, there shall be a numerical problem in each question.
- Provide neat sketches as these figures are scanned directly from the manuscript for final printing. Sketches should be drawn in
- Explicitly indicate the figure numbers. For example, identify the figure pertaining to Q 2(c) as Fig. Q2 (c) immediately adjacent to it.
- . Whenever problems are included, make sure to give all the relevant data from the data handbook, to avoid the issue of
- However, if special charts, data book are required to be given, please explicitly mention the same, in the 'Instruction to the
- Scrupulously scrutinize the question paper for its completeness (subjectcode, subject title & clarity), missing data / figure / marks allocated / repetition of entire question or part thereof & out of syllabus questions. Read the question paper meticulously and seal it in the appropriate barcode cover enclosed, before sending it to the university.
- Furnish the scheme & solutions, in the enclosed sheet meant for it & seal it in the appropriate cover. Indicate boldly the final
- A question paper without "Scheme & Solution" is liable for rejection.
- Ensure that the manuscript of the question paper, along with scheme & solution, reaches the undersigned, by Registered post on or before the expiry of the date mentioned above.
- Ensure that you personally destroy the rough draft & other material used to prepare the manuscript. No part of the manuscript or the full version should be retained in any form.
- In case, you are unable to accept the assignment, please return all enclosures to the undersigned by return of post, with valid Thanking You,

Yours sincerely,

Registrar (Evaluation)

1.Copy of the syllabus.

Encls:

3.Inner cover for the manuscript.

5.Inner cover for the scheme & solution.

7.Scheme & solution sheet.

2.Manuscript sheets

4. Outer barcode cover for QP manuscript & scheme.





Ref.No/VTU/Exam/2019-2020/

#### STRICTLY CONFIDENTIAL

Date: 20-05-2020

MR.JOHN GLADIOUS J, Department of MI, DR. T. THIMMAIAH INSTITUTE OF TECHNOLOGY, K.G.F.

Sub: Appointment as paper setter for JUNE-JULY 2020 EXAMINATIONS.

By the direction of the Vice-Chancellor, I am pleased to appoint you as paper setter for the subject with details as under.

You are requested to accept the assignment.

Exam: B.E / B.Tech

Course / Branch: MI

Sem: 6

Sir/Madam,

Subject Name: UNDERGROUND METAL MINING

Subject Code: 17MN63

To be submitted before: 10-06-2020

INSTRUCTIONS TO PAPER SETTERS (CBCS 2017 SCHEME)

- This appointment is assigned a unique ID represented by the barcode accompanied by the ID in human readable form. The first page of the manuscript cannot be used for a different subject or by a different faculty member. In case you have to use a different first page, write the appointment ID by hand prominently.
- Typed manuscript / scheme will not be accepted. Please write down the questions LEGIBLY.
- Use only 'generally accepted' short forms. (It is difficult to decipher 'S.T.' as 'Show that'.)
- . Set TEN questions, such that TWO questions are set from EACH MODULE. Intra-module questions are to be set such that the questions should cover the entire module and further, should be answerable for the set marks. Each question will carry 20
- Questions shall be designed such that the Revised Bloom's Taxonomy (RBT) levels as mentioned in the syllabus are assessed.
- · Questions shall strictly be from the university prescribed books, covering the entire syllabus. There shall be a maximum of THREE subdivisions in each question. Please avoid subdivisions, within subdivisions, for the sake of clarity. Wherever applicable, there shall be a numerical problem in each question.
- · Provide neat sketches as these figures are scanned directly from the manuscript for final printing. Sketches should be drawn in black ink only.
- Explicitly indicate the figure numbers. For example, identify the figure pertaining to Q 2(c) as Fig. Q2 (c) immediately adjacent to it.
- . Whenever problems are included, make sure to give all the relevant data from the data handbook, to avoid the issue of handbooks / tables / charts etc...
- . However, if special charts, data book are required to be given, please explicitly mention the same, in the 'Instruction to the candidates', at top of the Q.P.
- · Scrupulously scrutinize the question paper for its completeness (subjectcode, subject title & clarity), missing data / figure / marks allocated / repetition of entire question or part thereof & out of syllabus questions. Read the question paper meticulously and seal it in the appropriate barcode cover enclosed, before sending it to the university.
- · Furnish the scheme & solutions, in the enclosed sheet meant for it & seal it in the appropriate cover. Indicate boldly the final answers for all numerical problems.
- A question paper without "Scheme & Solution" is liable for rejection.
- . Ensure that the manuscript of the question paper, along with scheme & solution, reaches the undersigned, by Registered post on or before the expiry of the date mentioned above.
- . Ensure that you personally destroy the rough draft & other material used to prepare the manuscript. No part of the manuscript or the full version should be retained in any form.
- . In case, you are unable to accept the assignment, please return all enclosures to the undersigned by return of post, with valid reasons for not accepting it.

Thanking You,

Yours sincerely,

Registrar (Evaluation)

#### Encis:

1.Copy of the syllabus.

3.Inner cover for the manuscript.

5.Inner cover for the scheme & solution.

7.Scheme & solution sheet.

2.Manuscript sheets

4.Outer barcode cover for QP manuscript & scheme.





Ref.No/VTU/Exam/2019-2020/ 11

#### STRICTLY CONFIDENTIAL

Date: 20-05-2020

MR.JOHN GLADIOUS J, Department of MI, DR. T. THIMMAIAH INSTITUTE OF TECHNOLOGY, K.G.F. Sir/Madam.

Sub : Appointment as paper setter for JUNE-JULY 2020 EXAMINATIONS.

By the direction of the Vice-Chancellor, I am pleased to appoint you as paper setter for the subject with details as under.

You are requested to accept the assignment.

Exam: B.E / B.Tech

Course / Branch: MI

Sem: 5

Subject Name: Underground Coal Mining

Subject Code: 17MN54

No. of sets: 1

MOST URGENT

To be submitted before: 10-06-2020

#### **INSTRUCTIONS TO PAPER SETTERS (CBCS 2017 SCHEME)**

- This appointment is assigned a unique ID represented by the barcode accompanied by the ID in human readable form.
   The first page of the manuscript cannot be used for a different subject or by a different faculty member. In case you have to use a different first page, write the appointment ID by hand prominently.
- . Typed manuscript / scheme will not be accepted. Please write down the questions LEGIBLY.
- . Use only 'generally accepted' short forms. (It is difficult to decipher 'S.T.' as 'Show that'.)
- Set TEN questions, such that TWO questions are set from EACH MODULE. Intra-module questions are to be set such that the
  questions should cover the entire module and further, should be answerable for the set marks. Each question will carry 20
  marks.
- · Questions shall be designed such that the Revised Bloom's Taxonomy (RBT) levels as mentioned in the syllabus are assessed.
- Questions shall strictly be from the university prescribed books, covering the entire syllabus. There shall be a maximum of THREE subdivisions in each question. Please avoid subdivisions, within subdivisions, for the sake of clarity. Wherever applicable, there shall be a numerical problem in each question.
- Provide neat sketches as these figures are scanned directly from the manuscript for final printing. Sketches should be drawn in black ink only.
- Explicitly indicate the figure numbers. For example, identify the figure pertaining to Q 2(c) as Fig. Q2 (c) immediately adjacent to it.
- Whenever problems are included, make sure to give all the relevant data from the data handbook, to avoid the issue of handbooks / tables / charts etc..
- However, if special charts, data book are required to be given, please explicitly mention the same, in the 'Instruction to the candidates', at top of the Q.P.
- Scrupulously scrutinize the question paper for its completeness (subjectcode, subject title & clarity), missing data / figure / marks
  allocated / repetition of entire question or part thereof & out of syllabus questions. Read the question paper meticulously and seal
  it in the appropriate barcode cover enclosed, before sending it to the university.
- Furnish the scheme & solutions, in the enclosed sheet meant for it & seal it in the appropriate cover. Indicate boldly the final answers for all numerical problems.
- · A question paper without "Scheme & Solution" is liable for rejection.
- Ensure that the manuscript of the question paper, along with scheme & solution, reaches the undersigned, by Registered post on or before the expiry of the date mentioned above.
- Ensure that you personally destroy the rough draft & other material used to prepare the manuscript. No part of the manuscript or the full version should be retained in any form.
- In case, you are unable to accept the assignment, please return all enclosures to the undersigned by return of post, with valid reasons for not accepting it.

Thanking You,

Yours sincerely

Registrar (Evaluation)

#### Encls:

1.Copy of the syllabus.

3.Inner cover for the manuscript.

5.Inner cover for the scheme & solution.

7.Scheme & solution sheet.

2.Manuscript sheets

4. Outer barcode cover for QP manuscript & scheme.





Ref.No/VTU/Exam/2019-2020/ ||

#### STRICTLY CONFIDENTIAL

Date: 20-05-2020

MR.JOHN GLADIOUS J, Department of MI, DR. T. THIMMAIAH INSTITUTE OF TECHNOLOGY, K.G.F.

Sub: Appointment as paper setter for JUNE-JULY 2020 EXAMINATIONS.

By the direction of the Vice-Chancellor, I am pleased to appoint you as paper setter for the subject with details as under.

You are requested to accept the assignment.

Exam: B.E / B.Tech

Course / Branch: MI

Sem: 4

Subject Name: Drilling & Blasting Engineering

Subject Code: 17MN46

No. of sets: 1

To be submitted before: 10-06-2020

INSTRUCTIONS TO PAPER SETTERS (CBCS 2017 SCHEME)

- This appointment is assigned a unique ID represented by the barcode accompanied by the ID in human readable form. The first page of the manuscript cannot be used for a different subject or by a different faculty member. In case you have to use a different first page, write the appointment ID by hand prominently.
- Typed manuscript i scheme will not be accepted. Please write down the questions LEGIBLY.
- Use only 'generally accepted' short forms. (It is difficult to decipher 'S.T.' as 'Show that'.)
- · Set TEN questions, such that TWO questions are set from EACH MODULE. Intra-module questions are to be set such that the questions should cover the entire module and further, should be answerable for the set marks. Each question will carry 20 marks.
- Questions shall be designed such that the Revised Bloom's Taxonomy (RBT) levels as mentioned in the syllabus are assessed.
- Questions shall strictly be from the university prescribed books, covering the entire syllabus. There shall be a maximum of THREE subdivisions in each question. Please avoid subdivisions, within subdivisions, for the sake of clarity. Wherever applicable, there shall be a numerical problem in each question.
- · Provide neat sketches as these figures are scanned directly from the manuscript for final printing. Sketches should be drawn in black ink only.
- . Explicitly indicate the figure numbers. For example, identify the figure pertaining to Q 2(c) as Fig. Q2 (c) immediately adjacent to it.
- . Whenever problems are included, make sure to give all the relevant data from the data handbook, to avoid the issue of handbooks / tables / charts etc...
- . However, if special charts, data book are required to be given, please explicitly mention the same, in the 'Instruction to the candidates', at top of the Q.P.
- . Scrupulously scrutinize the question paper for its completeness (subjectcode, subject title & clarity), missing data / figure / marks allocated / repetition of entire question or part thereof & out of syllabus questions. Read the question paper meticulously and seal it in the appropriate barcode cover enclosed, before sending it to the university.
- · Furnish the scheme & solutions, in the enclosed sheet meant for it & seal it in the appropriate cover. Indicate boldly the final answers for all numerical problems.
- · A question paper without "Scheme & Solution" is liable for rejection.
- Ensure that the manuscript of the question paper, along with scheme & solution, reaches the undersigned, by Registered post on or before the expiry of the date mentioned above.
- . Ensure that you personally destroy the rough draft & other material used to prepare the manuscript. No part of the manuscript or the full version should be retained in any form.
- In case, you are unable to accept the assignment, please return all enclosures to the undersigned by return of post, with valid reasons for not accepting it.

Thanking You,

Yours sincerely,

Registrar (Evaluation)

#### Encls:

1. Copy of the syllabus.

3.Inner cover for the manuscript.

5.Inner cover for the scheme & solution.

7.Scheme & solution sheet.

2.Manuscript sheets

4. Outer barcode cover for QP manuscript & scheme.





Ref.No/VTU/Exam/2019-2020/ | ]

#### STRICTLY CONFIDENTIAL

Date: 20-05-2020

JOHN GLADIOUS, DR. T. THIMMAIAH INSTITUTE OF TECH, (FORMERLY GVIT), OORGUM POST, K.G.F. Sir/Madam.

Sub: Appointment as paper setter for JUNE-JULY 2020 EXAMINATIONS.

By the direction of the Vice-Chancellor, I am pleased to appoint you as paper setter for the subject with details as under

You are requested to accept the assignment.

Exam: B.E / B.Tech

Course / Branch

Sem: 6

Subject Name: TUNNELING ENGINEERING

Subject Code: 17MN661

No. of sets: 1

To be submitted before: 10-06-2020

#### **INSTRUCTIONS TO PAPER SETTERS (CBCS 2017 SCHEME)**

- . This appointment is assigned a unique ID represented by the barcode accompanied by the ID in human readable form. The first page of the manuscript cannot be used for a different subject or by a different faculty member. In case you have to use a different first page, write the appointment ID by hand prominently.
- . Typed manuscript / scheme will not be accepted. Please write down the questions LEGIBLY.
- . Use only 'generally accepted' short forms. (It is difficult to decipher 'S.T.' as 'Show that'.)
- Set TEN questions, such that TWO questions are set from EACH MODULE. Intra-module questions are to be set such that the questions should cover the entire module and further, should be answerable for the set marks. Each question will carry 20
- Questions shall be designed such that the Revised Bloom's Taxonomy (RBT) levels as mentioned in the syllabus are assessed.
- Questions shall strictly be from the university prescribed books, covering the entire syllabus. There shall be a maximum of THREE subdivisions in each question. Please avoid subdivisions, within subdivisions, for the sake of clarity. Wherever applicable, there shall be a numerical problem in each question.
- · Provide neat sketches as these figures are scanned directly from the manuscript for final printing. Sketches should be drawn in black ink only.
- Explicitly indicate the figure numbers. For example, identify the figure pertaining to Q 2(c) as Fig. Q2 (c) immediately adjacent to it.
- Whenever problems are included, make sure to give all the relevant data from the data handbook, to avoid the issue of handbooks / tables / charts etc...
- . However, if special charts, data book are required to be given, please explicitly mention the same, in the 'Instruction to the candidates', at top of the Q.P.
- · Scrupulously scrutinize the question paper for its completeness (subjectcode, subject title & clarity), missing data / figure / marks allocated / repetition of entire question or part thereof & out of syllabus questions. Read the question paper meticulously and seal it in the appropriate cover enclosed, before sending it to the university.
- Furnish the scheme & solutions, in the enclosed sheet meant for it & seal it in the appropriate cover. Indicate boldly the final answers for all numerical problems.
- · A question paper without "Scheme & Solution" is liable for rejection.
- . Ensure that the manuscript of the question paper, along with scheme & solution, reaches the undersigned, by Registered post on or before the expiry of the date mentioned above.
- . Ensure that you personally destroy the rough draft & other material used to prepare the manuscript. No part of the manuscript or the full version should be retained in any form.
- . In case, you are unable to accept the assignment, please return all enclosures to the undersigned by return of post, with valid reasons for not accepting it.

Thanking You,

Yours sincerely,

Registrar (Evaluation)

2.Manuscript sheets

4. Outer barcode cover for QP manuscript & scheme.

6.Remuneration bill.

Encls:

1.Copy of the syllabus.

3.Inner cover for the manuscript.

5.Inner cover for the scheme & solution.

7.Scheme & solution sheet.





Ref.No/VTU/Exam/2019-2020/ [

#### STRICTLY CONFIDENTIAL

Date: 20-05-2020

MR.JOHN GLADIOUS J, Department of MI, DR. T. THIMMAIAH INSTITUTE OF TECHNOLOGY, K.G.F. Sir/Madam,

Sub: Appointment as paper setter for JUNE-JULY 2020 EXAMINATIONS.

By the direction of the Vice-Chancellor, I am pleased to appoint you as paper setter for the subject with details as under. You are requested to accept the assignment.

Exam: B.E / B.Tech

Course / Branch: MI

Sem: 4

Subject Name: Underground Metal Mining

Subject Code: 18MN42

No. of sets: 1

MOST URGENT

To be submitted before: 10-06-2020

#### INSTRUCTIONS TO PAPER SETTERS

- This appointment is assigned a unique ID represented by the barcode accompanied by the ID in human readable form.
   The first page of the manuscript cannot be used for a different subject or by a different faculty member. In case you have to use a different first page, write the appointment ID by hand prominently.
- Typed manuscript / scheme will not be accepted. Please write down the questions LEGIBLY.
- Use only 'generally accepted' short forms. (It is difficult to decipher 'S.T.' as 'Show that'.)
- Set TEN questions, such that TWO questions are set from EACH MODULE. Intra-module questions are to be set such that the
  questions should cover the entire module and further, should be answerable for the set marks. Each question will carry 20
  marks.
- Questions shall be designed such that the Revised Bloom's Taxonomy (RBT) levels as mentioned in the syllabus are assessed.
- Questions shall strictly be from the university prescribed books, covering the entire syllabus. There shall be a maximum of
  THREE subdivisions in each question. Please avoid subdivisions, within subdivisions, for the sake of clarity. Wherever
  applicable, there shall be a numerical problem in each question.
- Provide neat sketches as these figures are scanned directly from the manuscript for final printing. Sketches should be drawn in black ink only.
- Explicitly indicate the figure numbers. For example, identify the figure pertaining to Q 2(c) as Fig. Q2 (c) immediately adjacent to it.
- Whenever problems are included, make sure to give all the relevant data from the data handbook, to avoid the issue of handbooks / tables / charts etc...
- However, if special charts, data book are required to be given, please explicitly mention the same, in the 'Instruction to the candidates', at top of the Q.P.
- Scrupulously scrutinize the question paper for its completeness (subjectcode, subject title & clarity), missing data / figure / marks
  allocated / repetition of entire question or part thereof & out of syllabus questions. Read the question paper meticulously and seal
  it in the appropriate barcode cover enclosed, before sending it to the university.
- Furnish the scheme & solutions, in the enclosed sheet meant for it & seal it in the appropriate cover. Indicate boldly the final answers for all numerical problems.
- A question paper without "Scheme & Solution" is liable for rejection.
- Ensure that the manuscript of the question paper, along with scheme & solution, reaches the undersigned, by Registered post on or before the expiry of the date mentioned above.
- Ensure that you personally destroy the rough draft & other material used to prepare the manuscript. No part of the manuscript or the full version should be retained in any form.
- In case, you are unable to accept the assignment, please return all enclosures to the undersigned by return of post, with valid reasons for not accepting it.

Thanking You,

Yours sincerely,

Registrar (Evaluation)

Encis:

1. Copy of the syllabus.

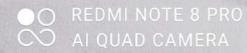
3.Inner cover for the manuscript.

5.Inner cover for the scheme & solution.

7.Scheme & solution sheet.

2.Manuscript sheets

4.Outer barcode cover for QP manuscript & scheme.







Ref.No/VTU/Exam/2019-2020/1

#### STRICTLY CONFIDENTIAL

Date: 20-05-2020

JOHN GLADIOUS, DR, T. THIMMAIAH INSTITUTE OF TECH, (FORMERLY GVIT), OORGUM POST, K.G.F. Sir/Madam,

Sub: Appointment as paper setter for JUNE-JULY 2020 EXAMINATIONS.

By the direction of the Vice-Chancellor, I am pleased to appoint you as paper setter for the subject with details as under.

You are requested to accept the assignment.

Exam: B.E / B.Tech

Course / Branch

Sem: 6

Subject Name: MINE MANAGEMENT

Subject Code: 17MN61

No. of sets: 1

MOST URGENT

To be submitted before: 10-06-2020

#### **INSTRUCTIONS TO PAPER SETTERS (CBCS 2017 SCHEME)**

- This appointment is assigned a unique ID represented by the barcode accompanied by the ID in human readable form.
   The first page of the manuscript cannot be used for a different subject or by a different faculty member. In case you have to use a different first page, write the appointment ID by hand prominently.
- . Typed manuscript / scheme will not be accepted. Please write down the questions LEGIBLY.
- . Use only 'generally accepted' short forms. (It is difficult to decipher 'S.T.' as 'Show that'.)
- Set TEN questions, such that TWO questions are set from EACH MODULE. Intra-module questions are to be set such that the
  questions should cover the entire module and further, should be answerable for the set marks. Each question will carry 20
  marks.
- . Questions shall be designed such that the Revised Bloom's Taxonomy (RBT) levels as mentioned in the syllabus are assessed.
- Questions shall strictly be from the university prescribed books, covering the entire syllabus. There shall be a maximum of
  THREE subdivisions in each question. Please avoid subdivisions, within subdivisions, for the sake of clarity. Wherever
  applicable, there shall be a numerical problem in each question.
- Provide neat sketches as these figures are scanned directly from the manuscript for final printing. Sketches should be drawn in black ink only.
- . Explicitly indicate the figure numbers. For example, identify the figure pertaining to Q 2(c) as Fig. Q2 (c) immediately adjacent to it.
- Whenever problems are included, make sure to give all the relevant data from the data handbook, to avoid the issue of handbooks / tables / charts etc..
- However, if special charts, data book are required to be given, please explicitly mention the same, in the 'Instruction to the candidates', at top of the Q.P.
- Scrupulously scrutinize the question paper for its completeness (subjectcode, subject title & clarity), missing data / figure / marks
  allocated / repetition of entire question or part thereof & out of syllabus questions. Read the question paper meticulously and seal
  it in the appropriate cover enclosed, before sending it to the university.
- Furnish the scheme & solutions, in the enclosed sheet meant for it & seal it in the appropriate cover. Indicate boldly the final answers for all numerical problems.
- A question paper without "Scheme & Solution" is liable for rejection.
- Ensure that the manuscript of the question paper, along with scheme & solution, reaches the undersigned, by Registered post on or before the expiry of the date mentioned above.
- Ensure that you personally destroy the rough draft & other material used to prepare the manuscript. No part of the manuscript or the full version should be retained in any form.
- In case, you are unable to accept the assignment, please return all enclosures to the undersigned by return of post, with valid reasons for not accepting it.

Thanking You,

Yours sincerely,

Registrar (Evaluation)

Encls:

1. Copy of the syllabus.

3.Inner cover for the manuscript.

5. her conte for the extrema & significan.

7. Scheme & sciution shoot MERA

2.Manuscript sheets

4. Outer barcode cover for QP manuscript & scheme.





Ref.No/VTU/Exam/2019-2020/ | /

STRICTLY CONFIDENTIAL

Dato: 20-05-2020

VIKRAM S, DR, T. THIMMAIAH INSTITUTE OF TECH, (FORMERLY GVIT), OORGUM POST, K.G.F. Sir/Madam,

Sub: Appointment as paper setter for JUNE-JULY 2020 EXAMINATIONS.

By the direction of the Vice-Chancellor, I am pleased to appoint you as paper setter for the subject with details as under. You are requested to accept the assignment,

Exam: B.E / B.Tech

Course / Branch

Sem: 5

Subject Name: Mine Environment and Ventilation Engineering

Subject Code: 17MN51

No. of sets: 1

To be submitted before: 10-06-2020

## INSTRUCTIONS TO PAPER SETTERS (CBCS 2017 SCHEME)

- This appointment is assigned a unique ID represented by the barcode accompanied by the ID in human readable form. The first page of the manuscript cannot be used for a different subject or by a different faculty member. In case you have to use a different first page, write the appointment ID by hand prominently.
- Typed manuscript / scheme will not be accepted. Please write down the questions LEGIBLY.
- Use only 'generally accepted' short forms. (It is difficult to decipher 'S.T.' as 'Show that'.)
- . Set TEN questions, such that TWO questions are set from EACH MODULE. Intra-module questions are to be set such that the questions should cover the entire module and further, should be answerable for the set marks. Each question will carry 20 marks.
- Questions shall be designed such that the Revised Bloom's Taxonomy (RBT) levels as mentioned in the syllabus are assessed.
- Questions shall strictly be from the university prescribed books, covering the entire syllabus. There shall be a maximum of THREE subdivisions in each question. Please avoid subdivisions, within subdivisions, for the sake of clarity. Wherever applicable, there shall be a numerical problem in each question.
- · Provide neat sketches as these figures are scanned directly from the manuscript for final printing. Sketches should be drawn in
- Explicitly indicate the figure numbers. For example, identify the figure pertaining to Q 2(c) as Fig. Q2 (c) immediately adjacent to it.
- . Whenever problems are included, make sure to give all the relevant data from the data handbook, to avoid the issue of handbooks / tables / charts etc...
- . However, if special charts, data book are required to be given, please explicitly mention the same, in the 'Instruction to the candidates', at top of the Q.P.
- Scrupulously scrutinize the question paper for its completeness (subjectcode, subject title & clarity), missing data / figure / marks allocated / repetition of entire question or part thereof & out of syllabus questions. Read the question paper meticulously and seal it in the appropriate cover enclosed, before sending it to the university.
- . Furnish the scheme & solutions, in the enclosed sheet meant for it & seal it in the appropriate cover. Indicate boldly the final
- A question paper without "Scheme & Solution" is liable for rejection.
- Ensure that the manuscript of the question paper, along with scheme & solution, reaches the undersigned, by Registered post on or before the expiry of the date mentioned above.
- . Ensure that you personally destroy the rough draft & other material used to prepare the manuscript. No part of the manuscript or the full version should be retained in any form.
- . In case, you are unable to accept the assignment, please return all enclosures to the undersigned by return of post, with valid Thanking You,

ours sincerely

Registrar (Evaluation)

M

Ends:

Copy of the syllabus.

Inner cover for the manuscript.

5.Inner cover for the scheme & solution.

7.Scheme & solution sheet.

2.Manuscript sheets

4.Outer barcode cover for QP manuscript & scheme.



# DÉGÉTOR 30038 DEDEGEOD, BÉTRE BREUS POSS VISVESVARAVA TECHNOLOGICAL UNIVERSITY, BELAGAVI, KARNATAKA, INDIA



Ref.No/VTU/Exam/2019-2020/ 1

# STRICTLY CONFIDENTIAL

Date: 20-05-2020

MAHENDRAN J. DR. T. THIMMAIAH INSTITUTE OF TECH, (FORMERLY GVIT), OORGUM POST, K.G.F. Sin Madam.

Sub: Appointment as paper setter for JUNE-JULY 2020 EXAMINATIONS.

By the direction of the Vice-Chancellor, I am pleased to appoint you as paper setter for the subject with details as under.

You are requested to accept the assignment.

Exam: B.E./ B.Tech

Course / Branch

Sem: 5

Subject Name: Industrial Safety Engineering

Subject Code: 15MN561

No. of sets: 1

MOST URGENT

To be submitted before: 10-06-2020

# INSTRUCTIONS TO PAPER SETTERS (CBCS 2015 SCHEME)

- This appointment is assigned a unique ID represented by the barcode accompanied by the ID in human readable form.
  The first page of the manuscript cannot be used for a different subject or by a different faculty member. In case you have to use a different first page, write the appointment ID by hand prominently.
- . Typed manuscript / scheme will not be accepted. Please write down the questions LEGIBLY.
- + Use only 'generally accepted' short forms. (It is difficult to decipher 'S.T.' as 'Show that'.)
- Set TEN questions, such that TWO questions are set from EACH MODULE.Intra-module questions are to be set such that the
  questions should cover the entire module and further, should be answerable for the set marks. Each question will carry 16
  marks.
- . Questions shall be designed such that the Revised Bloom's Taxonomy (RBT) levels as mentioned in the syllabus are assessed.
- Questions shall strictly be from the university prescribed books, covering the entire syllabus. There shall be a maximum of THREE subdivisions in each question. Please avoid subdivisions, within subdivisions, for the sake of clarity. Wherever applicable, there shall be a numerical problem in each question.
- Provide neat sketches as these figures are scanned directly from the manuscript for final printing. Sketches should be drawn in black ink only.
- Explicitly indicate the figure numbers. For example, identify the figure pertaining to Q 2(c) as Fig. Q2 (c) immediately adjacent to it.
- Whenever problems are included, make sure to give all the relevant data from the data handbook, to avoid the issue of handbooks / tables / charts etc..
- However, if special charts, data book are required to be given, please explicitly mention the same, in the 'Instruction to the candidates', at top of the Q.P.
- Scrupulously scrutinize the question paper for its completeness (subjectcode, subject title & clarity), missing data / figure / marks
  allocated / repetition of entire question or part thereof & out of syllabus questions. Read the question paper meticulously and seal
  it in the appropriate cover enclosed, before sending it to the university.
- Furnish the scheme & solutions, in the enclosed sheet meant for it & seal it in the appropriate cover. Indicate boldly the final answers for all numerical problems.
- . A question paper without "Scheme & Solution" is liable for rejection.
- Ensure that the manuscript of the question paper, along with scheme & solution, reaches the undersigned, by Registered post on or before the expiry of the date mentioned above.
- Ensure that you personally destroy the rough draft & other material used to prepare the manuscript. No part of the manuscript or the full version should be retained in any form.
- In case, you are unable to accept the assignment, please return all enclosures to the undersigned by return of post, with valid reasons for not accepting it.

Thanking You,

Yours sincerely.

Registrar (Evaluation)

No

Encis:

1.Copy of the syllabus.

3.Inner cover for the manuscript.

5.Inner cover for the scheme & solution.

7. Scheme & solution sheet.

2. Manuscript sheets

4. Outer barcode cover for QP manuscript & scheme.







Ref.No/VTU/Exam/2019-2020/

#### STRICTLY CONFIDENTIAL

YUVAKESHWARA GOVIND, DR, T. THIMMAIAH INSTITUTE OF TECH, (FORMERLY GVIT), OORGUM POST, K.G.F Sir/Madam,

Sub: Appointment as paper setter for JUNE-JULY 2020 EXAMINATIONS.

By the direction of the Vice-Chancellor, I am pleased to appoint you as paper setter for the subject with details as under. You are requested to accept the assignment.

Exam: B.E / B.Tech

Course / Branch

Sem: 4

Subject Name: Underground Metal Mining

Subject Code: 18MN42

No. of sets: 1

Date: 20-05-2020

#### INSTRUCTIONS TO PAPER SETTERS

- This appointment is assigned a unique ID represented by the barcode accompanied by the ID in human readable form. The first page of the manuscript cannot be used for a different subject or by a different faculty member. In case you have to use a different first page, write the appointment ID by hand prominently.
- Typed manuscript / scheme will not be accepted. Please write down the questions LEGIBLY.
- Use only 'generally accepted' short forms. (It is difficult to decipher 'S.T.' as 'Show that'.)
- Set TEN questions, such that TWO questions are set from EACH MODULE. Intra-module questions are to be set such that the questions should cover the entire module and further, should be answerable for the set marks. Each question will carry 20
- Questions shall be designed such that the Revised Bloom's Taxonomy (RBT) levels as mentioned in the syllabus are assessed.
- Questions shall strictly be from the university prescribed books, covering the entire syllabus. There shall be a maximum of THREE subdivisions in each question. Please avoid subdivisions, within subdivisions, for the sake of clarity. Wherever applicable, there shall be a numerical problem in each question.
- Provide neat sketches as these figures are scanned directly from the manuscript for final printing. Sketches should be drawn in
- Explicitly indicate the figure numbers. For example, identify the figure pertaining to Q 2(c) as Fig. Q2 (c) immediately adjacent to it.
- Whenever problems are included, make sure to give all the relevant data from the data handbook, to avoid the issue of handbooks / tables / charts etc..
- · However, if special charts, data book are required to be given, please explicitly mention the same, in the 'Instruction to the candidates', at top of the Q.P.
- Scrupulously scrutinize the question paper for its completeness (subjectcode, subject title & clarity), missing data / figure / marks allocated / repetition of entire question or part thereof & out of syllabus questions. Read the question paper meticulously and seal it in the appropriate cover enclosed, before sending it to the university.
- Furnish the scheme & solutions, in the enclosed sheet meant for it & seal it in the appropriate cover. Indicate boldly the final answers for all numerical problems.
- A question paper without "Scheme & Solution" is liable for rejection.
- Ensure that the manuscript of the question paper, along with scheme & solution, reaches the undersigned, by Registered post on or before the expiry of the date mentioned above.
- Ensure that you personally destroy the rough draft & other material used to prepare the manuscript. No part of the manuscript or the full version should be retained in any form.
- . In case, you are unable to accept the assignment, please return all enclosures to the undersigned by return of post, with valid reasons for not accepting it.

Thanking You,

Registrar (Evaluation)

#### Fncls:

- 1.Copy of the syllabus.
- 3.Inner cover for the manuscript.
- 5.Inner cover for the scheme & solution.
- 7.Scheme & solution sheet.

2.Manuscript sheets

4.Outer barcode cover for QP manuscript & scheme.





Ref.No/VTU/Exam/2019-2020/ | 1

#### STRICTLY CONFIDENTIAL

Date: 20-05-2020

YUVAKESHWARA GOVIND, DR, T. THIMMAIAH INSTITUTE OF TECH, (FORMERLY GVIT), OORGUM POST, K.G.F Sir/Madam,

Sub: Appointment as paper setter for JUNE-JULY 2020 EXAMINATIONS.

By the direction of the Vice-Chancellor, I am pleased to appoint you as paper setter for the subject with details as under. You are requested to accept the assignment.

Exam: B.E / B.Tech

Course / Branch

Sem: 6

Subject Name: UNDERGROUND METAL MINING

Subject Code: 17MN63

No. of sets: 1

MOST URGENT

To be submitted before: 10-06-2020

#### INSTRUCTIONS TO PAPER SETTERS (CBCS 2017 SCHEME)

- This appointment is assigned a unique ID represented by the barcode accompanied by the ID in human readable form.
   The first page of the manuscript cannot be used for a different subject or by a different faculty member. In case you have to use a different first page, write the appointment ID by hand prominently.
- Typed manuscript / scheme will not be accepted. Please write down the questions LEGIBLY.
- Use only 'generally accepted' short forms. (It is difficult to decipher 'S.T.' as 'Show that'.)
- Set TEN questions, such that TWO questions are set from EACH MODULE. Intra-module questions are to be set such that the
  questions should cover the entire module and further, should be answerable for the set marks. Each question will carry 20
  marks.
- Questions shall be designed such that the Revised Bloom's Taxonomy (RBT) levels as mentioned in the syllabus are assessed.
- Questions shall strictly be from the university prescribed books, covering the entire syllabus. There shall be a maximum of THREE subdivisions in each question. Please avoid subdivisions, within subdivisions, for the sake of clarity. Wherever applicable, there shall be a numerical problem in each question.
- Provide neat sketches as these figures are scanned directly from the manuscript for final printing. Sketches should be drawn in black ink only.
- Explicitly indicate the figure numbers. For example, identify the figure pertaining to Q 2(c) as Fig. Q2 (c) immediately adjacent to it.
- Whenever problems are included, make sure to give all the relevant data from the data handbook, to avoid the issue of handbooks / tables / charts etc...
- However, if special charts, data book are required to be given, please explicitly mention the same, in the 'Instruction to the candidates', at top of the Q.P.
- Scrupulously scrutinize the question paper for its completeness (subjectcode, subject title & clarity), missing data / figure / marks
  allocated / repetition of entire question or part thereof & out of syllabus questions. Read the question paper meticulously and seal
  it in the appropriate cover enclosed, before sending it to the university.
- Furnish the scheme & solutions, in the enclosed sheet meant for it & seal it in the appropriate cover. Indicate boldly the final answers for all numerical problems.
- A question paper without "Scheme & Solution" is liable for rejection.
- Ensure that the manuscript of the question paper, along with scheme & solution, reaches the undersigned, by Registered post on or before the expiry of the date mentioned above.
- Ensure that you personally destroy the rough draft & other material used to prepare the manuscript. No part of the
  manuscript or the full version should be retained in any form.
- In case, you are unable to accept the assignment, please return all enclosures to the undersigned by return of post, with valid reasons for not accepting it.

  Thanking You

Thanking You,

Yours sincerely

Registrar (Evaluation)

Encls:

Copy of the syllabus.

3.Inner cover for the manuscript.

5.Inner cover for the scheme & solution.

7.Scheme & solution sheet.

2.Manuscript sheets

Outer barcode cover for QP manuscript & scheme.





Ref.No/VTU/Exam/2019-2020/

#### STRICTLY CONFIDENTIAL

Date: 20-05-2020

MR.YUVAKESWAR GOVIND R, Department of MI, DR. T. THIMMAIAH INSTITUTE OF TECHNOLOGY, K.G.F. Sir/Madam,

Sub: Appointment as paper setter for JUNE-JULY 2020 EXAMINATIONS.

By the direction of the Vice-Chancellor, I am pleased to appoint you as paper setter for the subject with details as under.

You are requested to accept the assignment.

Exam: B.E / B.Tech

Course / Branch: MI

Sem: 6

Subject Name: MINE DISASTER AND RESCUE

Subject Code: 17MN651

No. of sets: 1

MOST URGENT

To be submitted before: 10-06-2020

#### **INSTRUCTIONS TO PAPER SETTERS (CBCS 2017 SCHEME)**

- This appointment is assigned a unique ID represented by the barcode accompanied by the ID in human readable form.
   The first page of the manuscript cannot be used for a different subject or by a different faculty member. In case you have to use a different first page, write the appointment ID by hand prominently.
- Typed manuscript / scheme will not be accepted. Please write down the questions LEGIBLY.
- Use only 'generally accepted' short forms. (It is difficult to decipher 'S.T.' as 'Show that'.)
- Set TEN questions, such that TWO questions are set from EACH MODULE. Intra-module questions are to be set such that the
  questions should cover the entire module and further, should be answerable for the set marks. Each question will carry 20
  marks.
- Questions shall be designed such that the Revised Bloom's Taxonomy (RBT) levels as mentioned in the syllabus are assessed.
- Questions shall strictly be from the university prescribed books, covering the entire syllabus. There shall be a maximum of THREE subdivisions in each question. Please avoid subdivisions, within subdivisions, for the sake of clarity. Wherever applicable, there shall be a numerical problem in each question.
- Provide neat sketches as these figures are scanned directly from the manuscript for final printing. Sketches should be drawn in black ink only.
- Explicitly indicate the figure numbers. For example, identify the figure pertaining to Q 2(c) as Fig. Q2 (c) immediately adjacent to it.
- Whenever problems are included, make sure to give all the relevant data from the data handbook, to avoid the issue of handbooks / tables / charts etc..
- However, if special charts, data book are required to be given, please explicitly mention the same, in the 'Instruction to the candidates', at top of the Q.P.
- Scrupulously scrutinize the question paper for its completeness (subjectcode, subject title & clarity), missing data / figure / marks
  allocated / repetition of entire question or part thereof & out of syllabus questions. Read the question paper meticulously and seal
  it in the appropriate barcode cover enclosed, before sending it to the university.
- Furnish the scheme & solutions, in the enclosed sheet meant for it & seal it in the appropriate cover. Indicate boldly the final
  answers for all numerical problems.
- A question paper without "Scheme & Solution" is liable for rejection.
- Ensure that the manuscript of the question paper, along with scheme & solution, reaches the undersigned, by Registered post on or before the expiry of the date mentioned above.
- Ensure that you personally destroy the rough draft & other material used to prepare the manuscript. No part of the manuscript or the full version should be retained in any form.
- In case, you are unable to accept the assignment, please return all enclosures to the undersigned by return of post, with valid reasons for not accepting it.

Thanking You,

Yours sincerely,

Registrar (Evaluation)

Encls:

Copy of the syllabus.

3.Inner cover for the manuscript.

5.Inner cover for the scheme & solution.

7.Scheme & solution sheet.

2.Manuscript sheets

Outer barcode cover for QP manuscript & scheme.





Ref.No/VTU/Exam/2018-2019/ 2 2 3 3

STRICTLY CONFIDENTIAL

Date: 23-09-2019

MR.BHUVANENDHIRAN, Department of EC, DR. T. THIMMAIAH INSTITUTE OF TECHNOLOGY, K.G.F., Sir/Madam,

Sub: Appointment as paper setter for June / July-2019 Examinations.

By the direction of the Vice-Chancellor, I am pleased to appoint you as paper setter for the subject with details as under. You are requested to accept the assignment.

Exam: B.E / B.Tech

Course / Branch: EC

Sem: <u>5</u>

Subject Name: Automotive Electronics

Subject Code: 17EC561

No. of sets: 1

To be submitted before: 10-10-2019

INSTRUCTIONS TO PAPER SETTERS (CBCS 2017 SCHEME)

- This appointment is assigned a unique ID represented by the barcode accompanied by the ID in human readable form.
   The first page of the manuscript cannot be used for a different subject or by a different faculty member. In case you have to use a different first page, write the appointment ID by hand prominently.
- Typed manuscript / scheme will not be accepted. Please write down the questions LEGIBLY.
- Use only 'generally accepted' short forms. (It is difficult to decipher 'S.T.' as 'Show that'.)
- Set TEN questions, such that TWO questions are set from EACH MODULE. Intra-module questions are to be set such that the
  questions should cover the entire module and further, should be answerable for the set marks. Each question will carry 20
  marks.
- Questions shall be designed such that the Revised Bloom's Taxonomy (RBT) levels as mentioned in the syllabus are assessed.
- Questions shall strictly be from the university prescribed books, covering the entire syllabus. There shall be a maximum of THREE subdivisions in each question. Please avoid subdivisions, within subdivisions, for the sake of clarity. Wherever applicable, there shall be a numerical problem in each question.
- Provide neat sketches as these figures are scanned directly from the manuscript for final printing. Sketches should be drawn in black ink only.
- Explicitly indicate the figure numbers. For example, identify the figure pertaining to Q 2(c) as Fig. Q2 (c) immediately adjacent to it.
- Whenever problems are included, make sure to give all the relevant data from the data handbook, to avoid the issue of handbooks / tables / charts etc..
- However, if special charts, data book are required to be given, please explicitly mention the same, in the 'Instruction to the candidates', at top of the Q.P.
- Scrupulously scrutinize the question paper for its completeness (subjectcode, subject title & clarity), missing data / figure / marks allocated / repetition of entire question or part thereof & out of syllabus questions. Read the question paper meticulously and seal it in the appropriate barcode cover enclosed, before sending it to the university.
- Furnish the scheme & solutions, in the enclosed sheet meant for it & seal it in the appropriate cover. Indicate boldly the final
  answers for all numerical problems.
- A question paper without "Scheme & Solution" is liable for rejection.
- Ensure that the manuscript of the question paper, along with scheme & solution, reaches the undersigned, by Registered
  post on or before the expiry of the date mentioned above.
- Ensure that you personally destroy the rough draft & other material used to prepare the manuscript. No part of the manuscript or the full version should be retained in any form.
- In case, you are unable to accept the assignment, please return all enclosures to the undersigned by return of post, with valid reasons for not accepting it.

Thanking You,

Yours sincerely,

Encls:

1.Copy of the syllabus.

3.Inner cover for the manuscript.

5.Inner cover for the scheme & solution.

7.Scheme & solution sheet.

2.Manuscript sheets

4.Outer barcode cover for QP manuscript & scheme





Ref.No/VTU/Exam/2018-2019/ / 3 9 9

#### STRICTLY CONFIDENTIAL

Date: 14-03-2019

MR.PAUL PRASANNA KUMAR, Department of MI, DR. T. THIMMAIAH INSTITUTE OF TECHNOLOGY, K.G.F. Sir/Madam.

Sub: Appointment as paper setter for Dec-2018 / Jan-2019 Examinations.

By the direction of the Vice-Chancellor, I am pleased to appoint you as paper setter for the subject with details as under. You are requested to accept the assignment.

Exam: B.E / B.Tech

Course / Branch: MI

Sem: 4

Subject Name: Mine Mechanization-I

Subject Code: 17MN44

No. of sets: 1

To be submitted before: 03-04-2019

#### INSTRUCTIONS TO PAPER SETTERS (CBCS 2017 SCHEME)

- This appointment is assigned a unique ID represented by the barcode accompanied by the ID in human readable form. The first
  page of the manuscript cannot be used for a different subject or by a different faculty member. In case you have to use a different
  first page, write the appointment ID by hand prominently.
- Typed manuscript / scheme will not be accepted. Please write down the questions LEGIBLY.
- Use only 'generally accepted' short forms. (It is difficult to decipher 'S.T.' as 'Show that'.)
- Set TEN questions, such that TWO questions are set from EACH MODULE. Intra-module questions are to be set such that the questions should cover the entire module and further, should be answerable for the set marks. Each question will carry 20 marks.
- Questions shall be designed such that the Revised Bloom's Taxonomy (RBT) levels as mentioned in the syllabus are assessed.
- Questions shall strictly be from the university prescribed books, covering the entire syllabus. There shall be a maximum of THREE subdivisions in each question. Please avoid subdivisions, within subdivisions, for the sake of clarity. Wherever applicable, there shall be a numerical problem in each question.
- Provide neat sketches as these figures are scanned directly from the manuscript for final printing. Sketches should be drawn in black ink
  only.
- Explicitly indicate the figure numbers. For example, identify the figure pertaining to Q 2(c) as Fig. Q2 (c) immediately adjacent to it.
- Whenever problems are included, make sure to give all the relevant data from the data handbook, to avoid the issue of handbooks
  / tables / charts etc..
- However, if special charts, data book are required to be given, please explicitly mention the same, in the 'Instruction to the candidates', at top of the Q.P.
- Scrupulously scrutinize the question paper for its completeness (subjectcode, subject title & clarity), missing data / figure / marks allocated / repetition of entire question or part thereof & out of syllabus questions. Read the question paper meticulously and seal it in the appropriate barcode cover enclosed, before sending it to the university.
- Furnish the scheme & solutions, in the enclosed sheet meant for it & seal it in the appropriate cover. Indicate boldly the final answers for all numerical problems.
- A question paper without "Scheme & Solution" is liable for rejection.
- Ensure that the manuscript of the question paper, along with scheme & solution, reaches the undersigned, by Registered post on or before the expiry of the date mentioned above.
- Ensure that you personally destroy the rough draft & other material used to prepare the manuscript. No part of the manuscript or the full version should be retained in any form.
- In case, you are unable to accept the assignment, please return all enclosures to the undersigned by return of post, with valid reasons for not accepting it.

Thanking You,

Yours sincerely,

Registrar (Evaluation)

Encls:

1.Copy of the syllabus.

3.Inner cover for the manuscript.

5.Inner cover for the scheme & solution.

7.Scheme & solution sheet.

2.Manuscript sheets

4.Outer barcode cover for QP manuscript & scheme.





Ref.No/VTU/Exam/2018-2019/ /3 9 9

#### STRICTLY CONFIDENTIAL

Date: 14-03-2019

MR.PAUL PRASANNA KUMAR, Department of MI, DR. T. THIMMAIAH INSTITUTE OF TECHNOLOGY, K.G.F. Sir/Madam.

Sub: Appointment as paper setter for Dec-2018 / Jan-2019 Examinations.

By the direction of the Vice-Chancellor, I am pleased to appoint you as paper setter for the subject with details as under. You are requested to accept the assignment.

Exam: B.E / B.Tech

Course / Branch: MI

Sem: 6

Subject Name: Mineral locessing & Fuel Technology.

Subject Code: 15MN62

No. of sets: 1

To be submitted before: 03-04-2019

#### **INSTRUCTIONS TO PAPER SETTERS (CBCS 2015 SCHEME)**

- This appointment is assigned a unique ID represented by the barcode accompanied by the ID in human readable form. The first
  page of the manuscript cannot be used for a different subject or by a different faculty member. In case you have to use a different
  first page, write the appointment ID by hand prominently.
- Typed manuscript / scheme will not be accepted. Please write down the questions LEGIBLY.
- Use only 'generally accepted' short forms. (It is difficult to decipher 'S.T.' as 'Show that'.)
- Set TEN questions, such that TWO questions are set from EACH MODULE.Intra-module questions are to be set such that the questions should cover the entire module and further, should be answerable for the set marks. Each question will carry 16 marks.
- Questions shall be designed such that the Revised Bloom's Taxonomy (RBT) levels as mentioned in the syllabus are assessed.
- Questions shall strictly be from the university prescribed books, covering the entire syllabus. There shall be a maximum of THREE subdivisions in each question. Please avoid subdivisions, within subdivisions, for the sake of clarity. Wherever applicable, there shall be a numerical problem in each question.
- Provide neat sketches as these figures are scanned directly from the manuscript for final printing. Sketches should be drawn in black ink
  only.
- Explicitly indicate the figure numbers. For example, identify the figure pertaining to Q 2(c) as Fig. Q2 (c) immediately adjacent to it.
- Whenever problems are included, make sure to give all the relevant data from the data handbook, to avoid the issue of handbooks
  / tables / charts etc..
- However, if special charts, data book are required to be given, please explicitly mention the same, in the 'Instruction to the candidates', at top of the Q.P.
- Scrupulously scrutinize the question paper for its completeness (subjectcode, subject title & clarity), missing data / figure / marks allocated / repetition of entire question or part thereof & out of syllabus questions. Read the question paper meticulously and seal it in the appropriate barcode cover enclosed, before sending it to the university.
- Furnish the scheme & solutions, in the enclosed sheet meant for it & seal it in the appropriate cover. Indicate boldly the final answers for all numerical problems.
- A question paper without "Scheme & Solution" is liable for rejection.
- Ensure that the manuscript of the question paper, along with scheme & solution, reaches the undersigned, by Registered post on or before the expiry of the date mentioned above.
- Ensure that you personally destroy the rough draft & other material used to prepare the manuscript. No part of the manuscript or the full version should be retained in any form.
- In case, you are unable to accept the assignment, please return all enclosures to the undersigned by return of post, with valid reasons for not accepting it.

Thanking You,

Yours sincerely,

Registrar (Evaluation)

m

Encls:

1.Copy of the syllabus.

3.Inner cover for the manuscript.

5.Inner cover for the scheme & solution.

7.Scheme & solution sheet.

2. Manuscript sheets

4. Outer barcode cover for QP manuscript & scheme.





Date: 14-03-2019

Ref.No/VTU/Exam/2018-2019/ /399

#### STRICTLY CONFIDENTIAL

MR.PAUL PRASANNA KUMAR, Department of MI, DR. T. THIMMAIAH INSTITUTE OF TECHNOLOGY, K.G.F. Sir/Madam.

Sub: Appointment as paper setter for Dec-2018 / Jan-2019 Examinations.

By the direction of the Vice-Chancellor, I am pleased to appoint you as paper setter for the subject with details as under. You are requested to accept the assignment.

Exam: B.E / B.Tech

Course / Branch: MI

Sem: 6

Subject Name: Surface Mining

Subject Code: 15MN61

No. of sets: 1

To be submitted before: 03-04-2019

#### **INSTRUCTIONS TO PAPER SETTERS (CBCS 2015 SCHEME)**

- This appointment is assigned a unique ID represented by the barcode accompanied by the ID in human readable form. The first
  page of the manuscript cannot be used for a different subject or by a different faculty member. In case you have to use a different
  first page, write the appointment ID by hand prominently.
- Typed manuscript / scheme will not be accepted. Please write down the questions LEGIBLY.
- Use only 'generally accepted' short forms. (It is difficult to decipher 'S.T.' as 'Show that'.)
- Set TEN questions, such that TWO questions are set from EACH MODULE.Intra-module questions are to be set such that the questions should cover the entire module and further, should be answerable for the set marks. Each question will carry 16 marks.
- Questions shall be designed such that the Revised Bloom's Taxonomy (RBT) levels as mentioned in the syllabus are assessed.
- Questions shall strictly be from the university prescribed books, covering the entire syllabus. There shall be a maximum of THREE subdivisions in each question. Please avoid subdivisions, within subdivisions, for the sake of clarity. Wherever applicable, there shall be a numerical problem in each question.
- Provide neat sketches as these figures are scanned directly from the manuscript for final printing. Sketches should be drawn in black ink
  only.
- . Explicitly indicate the figure numbers. For example, identify the figure pertaining to Q 2(c) as Fig. Q2 (c) immediately adjacent to it.
- Whenever problems are included, make sure to give all the relevant data from the data handbook, to avoid the issue of handbooks / tables / charts etc..
- However, if special charts, data book are required to be given, please explicitly mention the same, in the 'Instruction to the candidates', at top of the Q.P.
- Scrupulously scrutinize the question paper for its completeness (subjectcode, subject title & clarity), missing data / figure / marks allocated / repetition of entire question or part thereof & out of syllabus questions. Read the question paper meticulously and seal it in the appropriate barcode cover enclosed, before sending it to the university.
- Furnish the scheme & solutions, in the enclosed sheet meant for it & seal it in the appropriate cover. Indicate boldly the final answers for all numerical problems.
- A question paper without "Scheme & Solution" is liable for rejection.
- Ensure that the manuscript of the question paper, along with scheme & solution, reaches the undersigned, by Registered post on or before the expiry of the date mentioned above.
- Ensure that you personally destroy the rough draft & other material used to prepare the manuscript. No part of the manuscript or the full version should be retained in any form.
- In case, you are unable to accept the assignment, please return all enclosures to the undersigned by return of post, with valid reasons for not accepting it.

Thanking You,

Yours sincerely,

Registrar (Evaluation

Encls:

1.Copy of the syllabus.

3.Inner cover for the manuscript.

5.Inner cover for the scheme & solution.

7.Scheme & solution sheet.

2.Manuscript sheets

Outer barcode cover for QP manuscript & scheme.





1399 Ref.No/VTU/Exam/2018-2019/

#### STRICTLY CONFIDENTIAL

Date: 14-03-2019

MR.PAUL PRASANNA KUMAR, Department of MI, DR. T. THIMMAIAH INSTITUTE OF TECHNOLOGY, K.G.F. Sir/Madam,

Sub: Appointment as paper setter for Dec-2018 / Jan-2019 Examinations.

By the direction of the Vice-Chancellor, I am pleased to appoint you as paper setter for the subject with details as under. You are requested to accept the assignment.

Exam: B.E/B.Tech/B.Arch/M.Arch/MBA/MCA/M.Tech

Sem: 7

Subject Code: 10MN73

Course / Branch: MI

No. of sets: 1

Subject Name: Computer Applications in Mining

To be submitted before: 03-04-2019

INSTRUCTIONS TO PAPER SETTERS (2010 SCHEME)

- This appointment is assigned a unique ID represented by the barcode accompanied by the ID in human readable form. The first page of the manuscript cannot be used for a different subject or by a different faculty member. In case you have to use a different first page, write the appointment ID by hand prominently.
- Typed manuscript / scheme will not be accepted. Please write down the questions LEGIBLY.
- Use only 'generally accepted' short forms. (It is difficult to decipher 'S.T.' as 'Show that'.)
- · Set eight questions, out of which, the students have to answer five full questions. (Unless otherwise specified).
- Wherever syllabus is made unitwise consisting of 8 units, ONE FULL question should be set from each unit, (not applicable to MBA).
- Questions shall strictly be from the university prescribed books, covering the entire syllabus. There shall be a maximum of four subdivisions in each question. Please avoid subdivisions, within subdivisions, for the sake of clarity. Wherever applicable, there shall be a numerical problem in each question.
- Provide neat sketches as these figures are scanned directly from the manuscript for final printing. Sketches should be drawn in black ink
- Explicitly indicate the figure numbers. For example, identify the figure pertaining to Q 2(c) as Fig. Q2 (c) immediately adjacent to it.
- Whenever problems are included, make sure to give all the relevant data from the data handbook, to avoid the issue of handbooks / tables / charts etc..
- · However, if special charts, data book are required to be given, please explicitly mention the same, in the 'Instruction to the candidates', at top of the Q.P.
- Scrupulously scrutinize the question paper for its completeness (subjectcode, subject title & clarity), missing data / figure / marks allocated / repetition of entire question or part thereof & out of syllabus questions. Read the question paper meticulously and seal it in the appropriate barcode cover enclosed, before sending it to the university.
- · Furnish the scheme & solutions, in the enclosed sheet meant for it & seal it in the appropriate cover. Indicate boldly the final answers for all numerical problems.
- A question paper without "Scheme & Solution" is liable for rejection.
- Ensure that the manuscript of the question paper, along with scheme & solution, reaches the undersigned, by Registered post on or before the expiry of the date mentioned above.
- . Ensure that you personally destroy the rough draft & other material used to prepare the manuscript. No part of the manuscript or the full version should be retained in any form.
- . In case, you are unable to accept the assignment, please return all enclosures to the undersigned by return of post, with valid reasons for not accepting it.

Thanking You,

Yours sincerely,

Registrar (Evaluation)

1.Copy of the syllabus.

3.Inner cover for the manuscript.

5.Inner cover for the scheme & solution.

7.Scheme & solution sheet.

2.Manuscript sheets

4. Outer barcode cover for QP manuscript & scheme.





Ref.No/VTU/Exam/2018-2019/ 1399

#### STRICTLY CONFIDENTIAL

Date: 14-03-2019

MR.PAUL PRASANNA KUMAR, Department of MI, DR. T. THIMMAIAH INSTITUTE OF TECHNOLOGY, K.G.F. Sir/Madam.

Sub: Appointment as paper setter for Dec-2018 / Jan-2019 Examinations.

By the direction of the Vice-Chancellor, I am pleased to appoint you as paper setter for the subject with details as under. You are requested to accept the assignment.

Exam: B.E / B.Tech

Course / Branch: MI

Sem: 4

Subject Name: Mine Mechanization-I

Subject Code: 15MN44

No. of sets: 1

To be submitted before: 03-04-2019

INSTRUCTIONS TO PAPER SETTERS (CBCS 2015 SCHEME)

- This appointment is assigned a unique ID represented by the barcode accompanied by the ID in human readable form. The first page of the manuscript cannot be used for a different subject or by a different faculty member. In case you have to use a different first page, write the appointment ID by hand prominently.
- Typed manuscript / scheme will not be accepted. Please write down the questions LEGIBLY.
- . Use only 'generally accepted' short forms. (It is difficult to decipher 'S.T.' as 'Show that'.)
- Set TEN questions, such that TWO questions are set from EACH MODULE.Intra-module questions are to be set such that the questions should cover the entire module and further, should be answerable for the set marks. Each question will carry 16 marks.
- Questions shall be designed such that the Revised Bloom's Taxonomy (RBT) levels as mentioned in the syllabus are assessed.
- Questions shall strictly be from the university prescribed books, covering the entire syllabus. There shall be a maximum of THREE subdivisions in each question. Please avoid subdivisions, within subdivisions, for the sake of clarity. Wherever applicable, there shall be a numerical problem in each question.
- Provide neat sketches as these figures are scanned directly from the manuscript for final printing. Sketches should be drawn in black ink
  only.
- Explicitly indicate the figure numbers. For example, identify the figure pertaining to Q 2(c) as Fig. Q2 (c) immediately adjacent to it.
- Whenever problems are included, make sure to give all the relevant data from the data handbook, to avoid the issue of handbooks
  / tables / charts etc..
- However, if special charts, data book are required to be given, please explicitly mention the same, in the 'Instruction to the candidates', at top of the Q.P.
- Scrupulously scrutinize the question paper for its completeness (subjectcode, subject title & clarity), missing data / figure / marks allocated / repetition of entire question or part thereof & out of syllabus questions. Read the question paper meticulously and seal it in the appropriate barcode cover enclosed, before sending it to the university.
- Furnish the scheme & solutions, in the enclosed sheet meant for it & seal it in the appropriate cover. Indicate boldly the final answers for all numerical problems.
- · A question paper without "Scheme & Solution" is liable for rejection.
- Ensure that the manuscript of the question paper, along with scheme & solution, reaches the undersigned, by Registered post on or before the expiry of the date mentioned above.
- Ensure that you personally destroy the rough draft & other material used to prepare the manuscript. No part of the manuscript or the full version should be retained in any form.
- In case, you are unable to accept the assignment, please return all enclosures to the undersigned by return of post, with valid reasons for not accepting it.

Thanking You,

Yours sincerely,

Registrar (Evaluation)

Encls:

1.Copy of the syllabus.

3.Inner cover for the manuscript.

5.Inner cover for the scheme & solution.

7.Scheme & solution sheet.

2.Manuscript sheets

4. Outer barcode cover for QP manuscript & scheme.





Ref.No/VTU/Exam/2018-2019/ /391

#### STRICTLY CONFIDENTIAL

Date: 14-03-2019

MR.JOHN GLADIOUS J, Department of MI, DR. T. THIMMAIAH INSTITUTE OF TECHNOLOGY, K.G.F. Sir/Madam,

Sub: Appointment as paper setter for Dec-2018 / Jan-2019 Examinations.

By the direction of the Vice-Chancellor, I am pleased to appoint you as paper setter for the subject with details as under. You are requested to accept the assignment.

Exam: B.E / B.Tech

Course / Branch: MI

Sem: 6

Subject Name: Surface Mining

Subject Code: 15MN61

No. of sets: 1

To be submitted before: 03-04-2019

INSTRUCTIONS TO PAPER SETTERS (CBCS 2015 SCHEME)

- This appointment is assigned a unique ID represented by the barcode accompanied by the ID in human readable form. The first page of the manuscript cannot be used for a different subject or by a different faculty member. In case you have to use a different first page, write the appointment ID by hand prominently.
- Typed manuscript / scheme will not be accepted. Please write down the questions LEGIBLY.

Use only 'generally accepted' short forms. (It is difficult to decipher 'S.T.' as 'Show that'.)

. Set TEN questions, such that TWO questions are set from EACH MODULE.Intra-module questions are to be set such that the questions should cover the entire module and further, should be answerable for the set marks. Each question will carry 16 marks.

Questions shall be designed such that the Revised Bloom's Taxonomy (RBT) levels as mentioned in the syllabus are assessed.

- · Questions shall strictly be from the university prescribed books, covering the entire syllabus. There shall be a maximum of THREE subdivisions in each question. Please avoid subdivisions, within subdivisions, for the sake of clarity. Wherever applicable, there shall be a numerical problem in each question.
- · Provide neat sketches as these figures are scanned directly from the manuscript for final printing. Sketches should be drawn in black ink
- Explicitly indicate the figure numbers. For example, identify the figure pertaining to Q 2(c) as Fig. Q2 (c) immediately adjacent to it.
- . Whenever problems are included, make sure to give all the relevant data from the data handbook, to avoid the issue of handbooks / tables / charts etc...
- · However, if special charts, data book are required to be given, please explicitly mention the same, in the 'Instruction to the candidates', at
- Scrupulously scrutinize the question paper for its completeness (subjectcode, subject title & clarity), missing data / figure / marks allocated / repetition of entire question or part thereof & out of syllabus questions. Read the question paper meticulously and seal it in the appropriate barcode cover enclosed, before sending it to the university.
- · Furnish the scheme & solutions, in the enclosed sheet meant for it & seal it in the appropriate cover. Indicate boldly the final answers for all numerical problems.
- A question paper without "Scheme & Solution" is liable for rejection.
- · Ensure that the manuscript of the question paper, along with scheme & solution, reaches the undersigned, by Registered post on or before the expiry of the date mentioned above.
- Ensure that you personally destroy the rough draft & other material used to prepare the manuscript. No part of the manuscript or the full version should be retained in any form.
- In case, you are unable to accept the assignment, please return all enclosures to the undersigned by return of post, with valid reasons for

Thanking You,

Yours sincerely,

Registrar (Evaluation)

1. Copy of the syllabus.

Encls:

3.Inner cover for the manuscript.

5.Inner cover for the scheme & solution.

7.Scheme & solution sheet.

Manuscript sheets

4.Outer barcode cover for QP manuscript & scheme.





Ref.No/VTU/Exam/2018-2019/ 1399

# STRICTLY CONFIDENTIAL

Date: 14-03-2019

MR.JOHN GLADIOUS J, Department of MI, DR. T. THIMMAIAH INSTITUTE OF TECHNOLOGY, K.G.F.

Sir/Madam.

Sub: Appointment as paper setter for Dec-2018 / Jan-2019 Examinations.

By the direction of the Vice-Chancellor, I am pleased to appoint you as paper setter for the subject with details as under. You are requested to accept the assignment.

Exam: B.E/B.Tech/B.Arch/M.Arch/MBA/MCA/M.Tech

Sem: 7 Subject Code: 10MN751

Course / Branch: MI Subject Name: Advanced Surface Mining

No. of sets: 1

To be submitted before: 03-04-2019

INSTRUCTIONS TO PAPER SETTERS (2010 SCHEME)

• This appointment is assigned a unique ID represented by the barcode accompanied by the ID in human readable form. The first page of the manuscript cannot be used for a different subject or by a different faculty member. In case you have to use a different first page, write the appointment ID by hand prominently.

Typed manuscript / scheme will not be accepted. Please write down the questions LEGIBLY.

Use only 'generally accepted' short forms. (It is difficult to decipher 'S.T.' as 'Show that'.)

Set eight questions, out of which, the students have to answer five full questions. (Unless otherwise specified).

Wherever syllabus is made unitwise consisting of 8 units, ONE FULL question should be set from each unit, (not applicable to MBA).

 Questions shall strictly be from the university prescribed books, covering the entire syllabus. There shall be a maximum of four subdivisions in each question. Please avoid subdivisions, within subdivisions, for the sake of clarity. Wherever applicable, there shall be a numerical problem in each question.

· Provide neat sketches as these figures are scanned directly from the manuscript for final printing. Sketches should be drawn in black ink

Explicitly indicate the figure numbers. For example, identify the figure pertaining to Q 2(c) as Fig. Q2 (c) immediately adjacent to it.

. Whenever problems are included, make sure to give all the relevant data from the data handbook, to avoid the issue of handbooks / tables / charts etc...

. However, if special charts, data book are required to be given, please explicitly mention the same, in the 'Instruction to the candidates', at top of the Q.P.

 Scrupulously scrutinize the question paper for its completeness (subjectcode, subject title & clarity), missing data / figure / marks allocated / repetition of entire question or part thereof & out of syllabus questions. Read the question paper meticulously and seal it in the appropriate barcode cover enclosed, before sending it to the university.

· Furnish the scheme & solutions, in the enclosed sheet meant for it & seal it in the appropriate cover. Indicate boldly the final answers for all numerical problems.

A question paper without "Scheme & Solution" is liable for rejection.

· Ensure that the manuscript of the question paper, along with scheme & solution, reaches the undersigned, by Registered post on or before the expiry of the date mentioned above.

. Ensure that you personally destroy the rough draft & other material used to prepare the manuscript. No part of the manuscript or the full version should be retained in any form.

. In case, you are unable to accept the assignment, please return all enclosures to the undersigned by return of post, with valid reasons for not accepting it.

Thanking You,

Yours sincerely.

Encls:

1.Copy of the syllabus.

3.Inner cover for the manuscript.

5.Inner cover for the scheme & solution.

7.Scheme & solution sheet.

2.Manuscript sheets

4. Outer barcode cover for QP manuscript & scheme.



# ವಿಶ್ವೇಶ್ವರಯ್ಯ ತಾಂತ್ರಿಕ ವಿಶ್ವವಿದ್ಯಾಲಯ, ಬಿಳಗಾವಿ. ಕರ್ನಾಟಕ. ಭಾರತ VISVESVARAYA TECHNOLOGICAL UNIVERSITY,



Ref.No/VTU/Exam/2018-2019/ 1399

STRICTLY CONFIDENTIAL

MR.JOHN GLADIOUS J, Department of MI, DR. T. THIMMAIAH INSTITUTE OF TECHNOLOGY, K.G.F.

Sir/Madam.

By the direction of the Vice-Chancellor, I am pleased to appoint you as paper setter for the subject with details as under. You are requested to accent the accent th

requested to accept the assignment. Exam: B.E / B.Tech

Course / Branch: MI

Sem: 4

Subject Name: Drilling & Blasting Engineering

Subject Code: 17MN46

No. of sets: 1

To be submitted before: 03-04-2019

Date: 14-03-2019

• This appointment is assigned a unique ID represented by the barcode accompanied by the ID in human readable form. The first page of the manuscript cannot be used for a different subject or by a different faculty member. In case you have to use a different faculty member. first page, write the appointment ID by hand prominently.

Typed manuscript / scheme will not be accepted. Please write down the questions LEGIBLY.

Use only 'generally accepted' short forms. (It is difficult to decipher 'S.T.' as 'Show that'.)

- Set TEN questions, such that TWO questions are set from EACH MODULE. Intra-module questions are to be set such that the questions should cover the entire module and further, should be answerable for the set marks. Each question will carry 20 marks.
- Questions shall be designed such that the Revised Bloom's Taxonomy (RBT) levels as mentioned in the syllabus are assessed.
- Questions shall strictly be from the university prescribed books, covering the entire syllabus. There shall be a maximum of THREE subdivisions in each question. Please avoid subdivisions, within subdivisions, for the sake of clarity. Wherever applicable, there shall be a numerical problem in each question.
- · Provide neat sketches as these figures are scanned directly from the manuscript for final printing. Sketches should be drawn in black ink
- Explicitly indicate the figure numbers. For example, identify the figure pertaining to Q 2(c) as Fig. Q2 (c) immediately adjacent to it.
- . Whenever problems are included, make sure to give all the relevant data from the data handbook, to avoid the issue of handbooks / tables / charts etc..
- However, if special charts, data book are required to be given, please explicitly mention the same, in the 'Instruction to the candidates', at top of the Q.P.
- Scrupulously scrutinize the question paper for its completeness (subjectcode, subject title & clarity), missing data / figure / marks allocated / repetition of entire question or part thereof & out of syllabus questions. Read the question paper meticulously and seal it in the appropriate barcode cover enclosed, before sending it to the university.
- Furnish the scheme & solutions, in the enclosed sheet meant for it & seal it in the appropriate cover. Indicate boldly the final answers for all numerical problems.
- A question paper without "Scheme & Solution" is liable for rejection.
- . Ensure that the manuscript of the question paper, along with scheme & solution, reaches the undersigned, by Registered post on or before the expiry of the date mentioned above.
- . Ensure that you personally destroy the rough draft & other material used to prepare the manuscript. No part of the manuscript or the full version should be retained in any form.
- . In case, you are unable to accept the assignment, please return all enclosures to the undersigned by return of post, with valid reasons for not accepting it.

Thanking You,

Yours sincerely,

Registrar (Evaluation)

1.Copy of the syllabus.

Encls:

3.Inner cover for the manuscript.

5.Inner cover for the scheme & solution.

7. Scheme & solution sheet.

2.Manuscript sheets

4. Outer barcode cover for QP manuscript & scheme.





Ref.No/VTU/Exam/2018-2019/ 2046 STRICTLY CONFIDENTIAL Date: 24-09-2019

MR.JOHN GLADIOUS J, Department of MI, DR. T. THIMMAIAH INSTITUTE OF TECHNOLOGY, K.G.F. Sir/Madam,

Sub: Appointment as paper setter for DEC-JAN 2020 EXAMINATIONS.

By the direction of the Vice-Chancellor, I am pleased to appoint you as paper setter for the subject with details as under You are requested to accept the assignment.

Exam: B,E / B,Tech

Course / Branch: MI

Sem: Z

Subject Name: Occupational Health & General Safety.

Subject Code: 15MN742

No. of sets: 1

To be submitted before: 12-10-2019

### INSTRUCTIONS TO PAPER SETTERS (CBCS 2015 SCHEME)

- This appointment is assigned a unique ID represented by the barcode accompanied by the ID in human readable form. The first page of the manuscript cannot be used for a different subject or by a different faculty member. In case you have to use a different first page, write the appointment ID by hand prominently.
- Typed manuscript / scheme will not be accepted. Please write down the questions LEGIBLY.
- Use only 'generally accepted' short forms. (It is difficult to decipher 'S.T.' as 'Show that'.)
- Set TEN questions, such that TWO questions are set from EACH MODULE.Intra-module questions are to be set such that the questions should cover the entire module and further, should be answerable for the set marks. Each question will carry 16 marks.
- Questions shall be designed such that the Revised Bloom's Taxonomy (RBT) levels as mentioned in the syllabus are assessed.
- · Questions shall strictly be from the university prescribed books, covering the entire syllabus. There shall be a maximum of THREE subdivisions in each question. Please avoid subdivisions, within subdivisions, for the sake of clarity. Wherever applicable, there shall be a numerical problem in each question.
- · Provide neat sketches as these figures are scanned directly from the manuscript for final printing. Sketches should be drawn in black ink only.
- . Explicitly indicate the figure numbers. For example, identify the figure pertaining to Q 2(c) as Fig. Q2 (c) immediately adjacent to it.
- . Whenever problems are included, make sure to give all the relevant data from the data handbook, to avoid the issue of handbooks / tables / charts etc...
- · However, if special charts, data book are required to be given, please explicitly mention the same, in the 'Instruction to the candidates', at top of the Q.P.
- · Scrupulously scrutinize the question paper for its completeness (subjectcode, subject title & clarity), missing data / figure / marks allocated / repetition of entire question or part thereof & out of syllabus questions. Read the question paper meticulously and seal it in the appropriate barcode cover enclosed, before sending it to the university.
- · Furnish the scheme & solutions, in the enclosed sheet meant for it & seal it in the appropriate cover. Indicate boldly the final answers for all numerical problems.
- A question paper without "Scheme & Solution" is liable for rejection.
- . Ensure that the manuscript of the question paper, along with scheme & solution, reaches the undersigned, by Registered post on or before the expiry of the date mentioned above.
- . Ensure that you personally destroy the rough draft & other material used to prepare the manuscript. No part of the manuscript or the full version should be retained in any form.
- . In case, you are unable to accept the assignment, please return all enclosures to the undersigned by return of post, with valid reasons for not accepting it.

Thanking You,

Yours sincerely

Registrar (Evaluation)

Encls:

1. Copy of the syllabus.

3.Inner cover for the manuscript.

5.Inner cover for the scheme & solution.

7.Scheme & solution sheet.

2.Manuscript sheets

4. Outer barcode cover for QP manuscript & scheme.







Ref.No/VTU/Exam/2018-2019/ 8 0 4 6

STRICTLY CONFIDENTIAL

Date: 25-09-2019

MR.JOHN GLADIOUS J, Department of MI, DR. T. THIMMAIAH INSTITUTE OF TECHNOLOGY, K.G.F. Sir/Madam,

Sub : Appointment as paper setter for DEC-JAN 2020 EXAMINATIONS.

By the direction of the Vice-Chancellor, I am pleased to appoint you as paper setter for the subject with details as under. You are requested to accept the assignment.

Exam: B.E / B.Tech

Course / Branch: MI

Sem: 6

Subject Name: Underground Metal Mining

Subject Code: 15MN63

No. of sets: 1

To be submitted before: 12-10-2019

#### INSTRUCTIONS TO PAPER SETTERS (CBCS 2015 SCHEME)

- This appointment is assigned a unique ID represented by the barcode accompanied by the ID in human readable form.
   The first page of the manuscript cannot be used for a different subject or by a different faculty member. In case you have to use a different first page, write the appointment ID by hand prominently.
- . Typed manuscript / scheme will not be accepted. Please write down the questions LEGIBLY.
- . Use only 'generally accepted' short forms. (It is difficult to decipher 'S.T.' as 'Show that'.)
- Set TEN questions, such that TWO questions are set from EACH MODULE.Intra-module questions are to be set such that the
  questions should cover the entire module and further, should be answerable for the set marks. Each question will carry 16
  marks.
- . Questions shall be designed such that the Revised Bloom's Taxonomy (RBT) levels as mentioned in the syllabus are assessed.
- Questions shall strictly be from the university prescribed books, covering the entire syllabus. There shall be a maximum of
  THREE subdivisions in each question. Please avoid subdivisions, within subdivisions, for the sake of clarity. Wherever
  applicable, there shall be a numerical problem in each question.
- Provide neat sketches as these figures are scanned directly from the manuscript for final printing. Sketches should be drawn in black ink only.
- Explicitly indicate the figure numbers. For example, identify the figure pertaining to Q 2(c) as Fig. Q2 (c) immediately adjacent to it.
- Whenever problems are included, make sure to give all the relevant data from the data handbook, to avoid the issue of handbooks / tables / charts etc..
- However, if special charts, data book are required to be given, please explicitly mention the same, in the 'Instruction to the candidates', at top of the Q.P.
- Scrupulously scrutinize the question paper for its completeness (subjectcode, subject title & clarity), missing data / figure / marks
  allocated / repetition of entire question or part thereof & out of syllabus questions. Read the question paper meticulously and seal
  it in the appropriate barcode cover enclosed, before sending it to the university.
- Furnish the scheme & solutions, in the enclosed sheet meant for it & seal it in the appropriate cover. Indicate boldly the final answers for all numerical problems.
- · A question paper without "Scheme & Solution" is liable for rejection.
- Ensure that the manuscript of the question paper, along with scheme & solution, reaches the undersigned, by Registered post on or before the expiry of the date mentioned above.
- Ensure that you personally destroy the rough draft & other material used to prepare the manuscript. No part of the manuscript or the full version should be retained in any form.
- In case, you are unable to accept the assignment, please return all enclosures to the undersigned by return of post, with valid reasons for not accepting it.

Thanking You,

Yours sincerely,

Registrar (Evaluation)

m

Encls:

1. Copy of the syllabus.

3.Inner cover for the manuscript

5 miner cover for the scheme & solution.

7.Schame & sclutter Palso & MERA

2. Manuscript sheets

4. Outer barcode cover for QP manuscript & scheme.





Ref.No/VTU/Exam/2018-2019/ 2046

STRICTLY CONFIDENTIAL

Date: 25-09-2019

MR.JOHN GLADIOUS J, Department of MI, DR. T. THIMMAIAH INSTITUTE OF TECHNOLOGY, K.G.F. Sir/Madam,

Sub : Appointment as paper setter for DEC-JAN 2020 EXAMINATIONS.

By the direction of the Vice-Chancellor, I am pleased to appoint you as paper setter for the subject with details as under. You are requested to accept the assignment.

Exam: B.E / B.Tech

Course / Branch: MI

Sem: 6

Subject Name: Surface Mining

Subject Code: 15MN61

No. of sets: 1

To be submitted before: 12-10-2019

INSTRUCTIONS TO PAPER SETTERS (CBCS 2015 SCHEME)

- This appointment is assigned a unique ID represented by the barcode accompanied by the ID in human readable form.
   The first page of the manuscript cannot be used for a different subject or by a different faculty member. In case you have to use a different first page, write the appointment ID by hand prominently.
- Typed manuscript / scheme will not be accepted. Please write down the questions LEGIBLY.
- · Use only 'generally accepted' short forms. (It is difficult to decipher 'S.T.' as 'Show that'.)
- Set TEN questions, such that TWO questions are set from EACH MODULE.Intra-module questions are to be set such that the
  questions should cover the entire module and further, should be answerable for the set marks.Each question will carry 16
- Questions shall be designed such that the Revised Bloom's Taxonomy (RBT) levels as mentioned in the syllabus are assessed.
- Questions shall strictly be from the university prescribed books, covering the entire syllabus. There shall be a maximum of
  THREE subdivisions in each question. Please avoid subdivisions, within subdivisions, for the sake of clarity. Wherever
  applicable, there shall be a numerical problem in each question.
- Provide neat sketches as these figures are scanned directly from the manuscript for final printing. Sketches should be drawn in black ink only.
- Explicitly indicate the figure numbers. For example, identify the figure pertaining to Q 2(c) as Fig. Q2 (c) immediately adjacent to it.
- Whenever problems are included, make sure to give all the relevant data from the data handbook, to avoid the issue of handbooks / tables / charts etc..
- However, if special charts, data book are required to be given, please explicitly mention the same, in the 'Instruction to the candidates', at top of the Q.P.
- Scrupulously scrutinize the question paper for its completeness (subjectcode, subject title & clarity), missing data / figure / marks
  allocated / repetition of entire question or part thereof & out of syllabus questions. Read the question paper meticulously and seal
  it in the appropriate barcode cover enclosed, before sending it to the university.
- Furnish the scheme & solutions, in the enclosed sheet meant for it & seal it in the appropriate cover. Indicate boldly the final answers for all numerical problems.
- A question paper without "Scheme & Solution" is liable for rejection.
- Ensure that the manuscript of the question paper, along with scheme & solution, reaches the undersigned, by Registered post on or before the expiry of the date mentioned above.
- Ensure that you personally destroy the rough draft & other material used to prepare the manuscript. No part of the manuscript or the full version should be retained in any form.
- In case, you are unable to accept the assignment, please return all enclosures to the undersigned by return of post, with valid reasons for not accepting it.

Thanking You,

Yours sincerely,

Registrar (Evaluation)

m

Encls:

1. Copy of the syllabus.

Inner cover for the manuscript.

5. hater cover for the scheme & solution.

7. Schene & so. Ottors De St AMERA

2. Manuscript sheets

4. Outer barcode cover for QP manuscript & scheme.





Ref.No/VTU/Exam/2018-2019/ 399

#### STRICTLY CONFIDENTIAL

Date: 14-03-2019

MR.VIKRAM P, Department of MI, DR, T. THIMMAIAH INSTITUTE OF TECHNOLOGY, K.G.F. Sir/Madam,

Sub : Appointment as paper setter for Dec-2018 / Jan-2019 Examinations.

By the direction of the Vice-Chancellor, I am pleased to appoint you as paper setter for the subject with details as under. You are requested to accept the assignment.

Exam: B.E / B.Tech

Course / Branch: MI

Sem: 4

Subject Name: Mine Surveying-I

Subject Code: 17MN45

No. of sets: 1

To be submitted before: 03-04-2019

INSTRUCTIONS TO PAPER SETTERS (CBCS 2017 SCHEME)

- This appointment is assigned a unique ID represented by the barcode accompanied by the ID in human readable form. The first
  page of the manuscript cannot be used for a different subject or by a different faculty member. In case you have to use a different
  first page, write the appointment ID by hand prominently.
- Typed manuscript / scheme will not be accepted. Please write down the questions LEGIBLY.
- . Use only 'generally accepted' short forms. (It is difficult to decipher 'S.T.' as 'Show that'.)
- Set TEN questions, such that TWO questions are set from EACH MODULE. Intra-module questions are to be set such that the questions should cover the entire module and further, should be answerable for the set marks. Each question will carry 20 marks.
- Questions shall be designed such that the Revised Bloom's Taxonomy (RBT) levels as mentioned in the syllabus are assessed.
- Questions shall strictly be from the university prescribed books, covering the entire syllabus. There shall be a maximum of THREE subdivisions in each question. Please avoid subdivisions, within subdivisions, for the sake of clarity. Wherever applicable, there shall be a numerical problem in each question.
- Provide neat sketches as these figures are scanned directly from the manuscript for final printing. Sketches should be drawn in black ink
  only.
- Explicitly indicate the figure numbers. For example, identify the figure pertaining to Q 2(c) as Fig. Q2 (c) immediately adjacent to it.
- Whenever problems are included, make sure to give all the relevant data from the data handbook, to avoid the issue of handbooks
  / tables / charts etc...
- However, if special charts, data book are required to be given, please explicitly mention the same, in the 'Instruction to the candidates', at top of the Q.P.
- Scrupulously scrutinize the question paper for its completeness (subjectcode, subject title & clarity), missing data / figure / marks allocated / repetition of entire question or part thereof & out of syllabus questions. Read the question paper meticulously and seal it in the appropriate barcode cover enclosed, before sending it to the university.
- Furnish the scheme & solutions, in the enclosed sheet meant for it & seal it in the appropriate cover, indicate boldly the final answers for all numerical problems.
- A question paper without "Scheme & Solution" is liable for rejection.
- Ensure that the manuscript of the question paper, along with scheme & solution, reaches the undersigned, by Registered post on
  or before the expiry of the date mentioned above.
- Ensure that you personally destroy the rough draft & other material used to prepare the manuscript. No part of the manuscript or the full version should be retained in any form.
- In case, you are unable to accept the assignment, please return all enclosures to the undersigned by return of post, with valid reasons for not accepting it.

Thanking You,

Yours sincerely,

Registrar (Evaluation)

 $\omega$ 

Encis:

1.Copy of the syllabus.

3.Inner cover for the manuscript.

5.Inner cover for the scheme & solution.

7.Scheme & solution sheet.

2.Manuscript sheets

4.Outer barcode cover for QP manuscript & scheme.





Rof.No/VTU/Exam/2018-2019/ /3gg

#### STRICTLY CONFIDENTIAL

Date: 14-03-2019

MR.VIKRAM P.Department of MI, DR. T. THIMMAIAH INSTITUTE OF TECHNOLOGY, K.G.F. Sir/Madam,

Sub: Appointment as paper setter for Dec-2018 / Jan-2019 Examinations.

By the direction of the Vice-Chanceller, I am pleased to appoint you as paper setter for the subject with details as under. You are requested to accept the assignment.

Exam: B.E / B.Toch

Course / Branch: MI

Som: @

Subject Name: Mine Diseaters and Rescue

Subject Code: 15MN651

No. of sots: 1

To be submitted before: 03-04-2019

#### INSTRUCTIONS TO PAPER SETTERS (CBCS 2015 SCHEME)

- This appointment is assigned a unique ID represented by the barcode accompanied by the ID in human readable form. The first
  page of the manuscript cannot be used for a different subject or by a different faculty member. In case you have to use a different
  first page, write the appointment ID by hand prominently.
- Typod manuscript / schome will not be accepted. Please write down the questions LEGIBLY.
- Use only 'generally accepted' short forms. (it is difficult to decipher 'S.T.' as 'Show that'.)
- Set TEN questions, such that TWO questions are set from EACH MODULE.intra-module questions are to be set such that the questions should cover the entire module and further, should be answerable for the set marks. Each question will carry 16 marks.
- Questions shall be designed such that the Revised Bloom's Taxonomy (RBT) levels as mentioned in the syllabus are assessed.
- Quasilions shall strictly be from the university prescribed books, covering the entire syllabus. There shall be a maximum of THREE subdivisions in each question. Please avoid subdivisions, within subdivisions, for the sake of clarity. Wherever applicable, there shall be a numerical problem in each question.
- Provide neat sketches as these figures are scanned directly from the manuscript for final printing. Sketches should be drawn in black ink
  only.
- Explicitly indicate the figure numbers. For example, identify the figure pertaining to Q 2(c) as Fig. Q2 (c) immediately adjacent to it.
- Whenever problems are included, make sure to give all the relevant data from the data handbook, to avoid the issue of handbooks
  / tables / charts etc..
- However, if special charts, data book are required to be given, please explicitly mention the same, in the 'Instruction to the candidates', at top of the Q.P.
- Scrupulously scrutinize the question paper for its completeness (subjectcode, subject title & clarity), missing data / figure / marks allocated / repetition of entire question or part thereof & out of syllabus questions. Read the question paper meticulously and seal it in the appropriate barcode cover enclosed, before sending it to the university.
- Furnish the scheme & solutions, in the enclosed sheet meant for it & seal it in the appropriate cover, indicate boldly the final answers for all numerical problems.
- A question paper without "Scheme & Solution" is liable for rejection.
- Ensure that the manuscript of the question paper, along with scheme & solution, reaches the undersigned, by Registered post on or before the expiry of the date mentioned above.
- Ensure that you personally destroy the rough draft & other material used to prepare the manuscript. No part of the manuscript or the full version should be retained in any form.
- In case, you are unable to accept the assignment, please return all enclosures to the undersigned by return of post, with valid reasons for not accepting it.

Thanking You,

Yours sincerely.

Registrar (Evaluation

Encls:

Copy of the syllabus.

3.Inner cover for the manuscript.

5.Inner cover for the scheme & solution.

7.Scheme & solution sheet.

2.Manuscript sheets

Outer barcode cover for QP manuscript & scheme.





Ref.No/VTU/Exam/2018-2019/ 1399

STRICTLY CONFIDENTIAL

Date: 14-03-2019

To be submitted before: 03-04-2019

MR.VIKRAM P, Department of MI, DR. T. THIMMAIAH INSTITUTE OF TECHNOLOGY, K.G.F.

Sub: Appointment as paper setter for Dec-2018 / Jan-2019 Examinations. By the direction of the Vice-Chancellor, I am pleased to appoint you as paper setter for the subject with details as under. You are requested to accept the assignment.

Exam: B.E / B.Tech

Course / Branch: M

3em: 7

Subject Name: Underground Mine Planning & Design

Subject Code: 15MN71

No. of sets: 1

INSTRUCTIONS TO PAPER SETTERS (CBCS 2015 SCHEME)

• This appointment is assigned a unique ID represented by the barcode accompanied by the ID in human readable form. The first page of the manuscript cannot be used for a different subject or by a different faculty member. In case you have to use a different first page, write the appointment ID by hand prominently. Typed manuscript / scheme will not be accepted. Please write down the questions LEGIBLY.

 Use only 'generally accepted' short forms. (It is difficult to decipher 'S.T.' as 'Show that'.) • Set TEN questions, such that TWO questions are set from EACH MODULE.Intra-module questions are to be set such that the questions

should cover the entire module and further, should be answerable for the set marks. Each question will carry 16 marks.

Questions shall be designed such that the Revised Bloom's Taxonomy (RBT) levels as mentioned in the syllabus are assessed.

Questions shall strictly be from the university prescribed books, covering the entire syllabus. There shall be a maximum of THREE subdivisions in each question. Please avoid subdivisions, within subdivisions, for the sake of clarity. Wherever applicable, there shall be a

Provide neat sketches as these figures are scanned directly from the manuscript for final printing. Sketches should be drawn in black ink

Explicitly indicate the figure numbers. For example, identify the figure pertaining to Q 2(c) as Fig. Q2 (c) immediately adjacent to it.

· Whenever problems are included, make sure to give all the relevant data from the data handbook, to avoid the issue of handbooks

· However, if special charts, data book are required to be given, please explicitly mention the same, in the ' Instruction to the candidates', at

Scrupulously scrutinize the question paper for its completeness (subjectcode, subject title & clarity), missing data / figure / marks allocated / repetition of entire question or part thereof & out of syllabus questions. Read the question paper meticulously and seal it in the appropriate barcode cover enclosed, before sending it to the university.

Furnish the scheme & solutions, in the enclosed sheet meant for it & seal it in the appropriate cover. Indicate boldly the final answers for all numerical problems.

A question paper without "Scheme & Solution" is liable for rejection.

Ensure that the manuscript of the question paper, along with scheme & solution, reaches the undersigned, by Registered post on or before the explry of the date mentioned above.

Ensure that you personally destroy the rough draft & other material used to prepare the manuscript. No part of the manuscript or the full version should be retained in any form.

In case, you are unable to accept the assignment, please return all enclosures to the undersigned by return of post, with valid reasons for not accepting it.

Thanking You,

Yours sincerely

Registrar (Evaluation)

copy of the syllabus.

mer cover for the manuscript.

mer cover for the scheme & solution.

cheme & solution sheet.

2.Manuscript sheets

4.Outer barcode cover for QP manuscript & scheme.



#### ವಿಶ್ವೇಶ್ವರಯ್ಯ ತಾಂತ್ರಿಕ ವಿಶ್ವವಿದ್ಯಾಲಯ, ಬೆಳಗಾವಿ. ಕರ್ನಾಟಕ. ಭಾರತ VISVESVARAYA TECHNOLOGICAL UNIVERSITY, BELAGAVI, KARNATAKA, INDIA



Ref.No/VTU/Exam/2018-2019/ 13 90

STRICTLY CONFIDENTIAL

Date: 14-03-2019

MR.VIKRAM P, Department of MI, DR. T, THIMMAIAH INSTITUTE OF TECHNOLOGY, K.G.F.

Sub: Appointment as paper setter for Dec-2018 / Jan-2019 Examinations.

By the direction of the Vice-Chancellor, I am pleased to appoint you as paper setter for the subject with details as under. You are requested to accept the assignment.

Exam: B.E/B.Tech/B.Arch/M.Arch/MBA/MCA/M.Tech

Sem: 6

Subject Code: 10MN64

Course / Branch: MI

Subject Name: Mine Environmental Engo. - II

No. of sets: 1

To be submitted before: 03-04-2019

INSTRUCTIONS TO PAPER SETTERS (2010 SCHEME)

- . This appointment is assigned a unique ID represented by the barcode accompanied by the ID in human readable form. The first page of the manuscript cannot be used for a different subject or by a different faculty member. In case you have to use a different first page, write the appointment ID by hand prominently.
- Typed manuscript / scheme will not be accepted. Please write down the questions LEGIBLY.
- Use only 'generally accepted' short forms. (It is difficult to decipher 'S.T.' as 'Show that'.)
- Set eight questions, out of which, the students have to answer five full questions. (Unless otherwise specified).
- Wherever syllabus is made unitwise consisting of 8 units, ONE FULL question should be set from each unit, (not applicable to MBA).
- . Questions shall strictly be from the university prescribed books, covering the entire syllabus. There shall be a maximum of four subdivisions in each question. Please avoid subdivisions, within subdivisions, for the sake of clarity. Wherever applicable, there shall be a numerical problem in each question.
- · Provide neat sketches as these figures are scanned directly from the manuscript for final printing. Sketches should be drawn in black ink
- Explicitly indicate the figure numbers. For example, identify the figure pertaining to Q 2(c) as Fig. Q2 (c) immediately adjacent to it.
- Whenever problems are included, make sure to give all the relevant data from the data handbook, to avoid the issue of handbooks / tables / charts etc..
- · However, if special charts, data book are required to be given, please explicitly mention the same, in the 'Instruction to the candidates', at top of the Q.P.
- . Scrupulously scrutinize the question paper for its completeness (subjectcode, subject title & clarity), missing data / figure / marks allocated / repetition of entire question or part thereof & out of syllabus questions. Read the question paper meticulously and seal it in the appropriate barcode cover enclosed, before sending it to the university.
- . Furnish the scheme & solutions, in the enclosed sheet meant for it & seal it in the appropriate cover. Indicate boldly the final answers for all numerical problems.
- A question paper without "Scheme & Solution" is liable for rejection.
- . Ensure that the manuscript of the question paper, along with scheme & solution, reaches the undersigned, by Registered post on or before the expiry of the date mentioned above.
- . Ensure that you personally destroy the rough draft & other material used to prepare the manuscript. No part of the manuscript or the full version should be retained in any form.
- . In case, you are unable to accept the assignment, please return all enclosures to the undersigned by return of post, with valid reasons for not accepting it.

Thanking You,

Yours sincerely.

Registrar (Evaluation

Encis:

1.Copy of the syllabus.

Inner cover for the manuscript.

5.Inner cover for the scheme & solution.

Scheme & solution sheet.

2.Manuscript sheets

Outer barcode cover for QP manuscript & scheme.



### ವಿಶ್ವೇಶ್ವರಯ್ಯ ತಾಂತ್ರಿಕ ವಿಶ್ವವಿದ್ಯಾಲಯ, ಬೆಳಗಾವಿ. ಕರ್ನಾಟಕ. ಭಾರತ VISVESVARAYA TECHNOLOGICAL UNIVERSITY, BELAGAVI, KARNATAKA, INDIA



Ref. No/VTU/Exam/2018-2019/ 13 99

STRICTLY CONFIDENTIAL

Date: 14-03-2019

MR.VIKRAM P, Department of MI, DR. T, THIMMAIAH INSTITUTE OF TECHNOLOGY, K.G.F.

Sub: Appointment as paper setter for Dec-2018 / Jan-2019 Examinations.

By the direction of the Vice-Chancellor, I am pleased to appoint you as paper setter for the subject with details as under. You are requested to accept the assignment.

Exam: B.E/B.Tech/B.Arch/M.Arch/MBA/MCA/M.Tech

Sem: 6

Subject Code: 10MN64

Course / Branch: MI

Subject Name: Mine Environmental Engg. - II

No. of sets: 1

To be submitted before: 03-04-2019

INSTRUCTIONS TO PAPER SETTERS (2010 SCHEME)

- This appointment is assigned a unique ID represented by the barcode accompanied by the ID in human readable form. The first page of the manuscript cannot be used for a different subject or by a different faculty member. In case you have to use a different first page, write the appointment ID by hand prominently.
- Typed manuscript / scheme will not be accepted. Please write down the questions LEGIBLY.
- Use only 'generally accepted' short forms. (It is difficult to decipher 'S.T.' as 'Show that'.)
- Set eight questions, out of which, the students have to answer five full questions. (Unless otherwise specified).
- Wherever syllabus is made unitwise consisting of 8 units, ONE FULL question should be set from each unit, (not applicable to MBA).
- Questions shall strictly be from the university prescribed books, covering the entire syllabus. There shall be a maximum of four subdivisions in each question. Please avoid subdivisions, within subdivisions, for the sake of clarity. Wherever applicable, there shall be a numerical problem in each question.
- Provide neat sketches as these figures are scanned directly from the manuscript for final printing. Sketches should be drawn in black ink
- Explicitly indicate the figure numbers. For example, identify the figure pertaining to Q 2(c) as Fig. Q2 (c) immediately adjacent to it.
- . Whenever problems are included, make sure to give all the relevant data from the data handbook, to avoid the issue of handbooks / tables / charts etc..
- However, if special charts, data book are required to be given, please explicitly mention the same, in the 'Instruction to the candidates', at top of the Q.P.
- Scrupulously scrutinize the question paper for its completeness (subjectcode, subject title & clarity), missing data / figure / marks allocated / repetition of entire question or part thereof & out of syllabus questions. Read the question paper meticulously and seal it in the appropriate barcode cover enclosed, before sending it to the university.
- . Furnish the scheme & solutions, in the enclosed sheet meant for it & seal it in the appropriate cover. Indicate boldly the final answers for all numerical problems.
- A question paper without "Scheme & Solution" is liable for rejection.
- . Ensure that the manuscript of the question paper, along with scheme & solution, reaches the undersigned, by Registered post on or before the expiry of the date mentioned above.
- . Ensure that you personally destroy the rough draft & other material used to prepare the manuscript. No part of the manuscript or the full version should be retained in any form.
- . In case, you are unable to accept the assignment, please return all enclosures to the undersigned by return of post, with valid reasons for not accepting it.

Thanking You,

Yours sincerely,

Registrar (Evaluation

Encis:

1.Copy of the syllabus.

Inner cover for the manuscript.

Inner cover for the scheme & solution.

7.Scheme & solution sheet.

2.Manuscript sheets

4. Outer barcode cover for QP manuscript & scheme.



#### ವಿಶ್ವೇಶ್ವರಯ್ಯ ತಾಂತ್ರಿಕ ವಿಶ್ವವಿದ್ಯಾಲಯ, ಬೆಳಗಾವಿ. ಕರ್ನಾಟಕ, ಭಾರತ VISVESVARAYA TECHNOLOGICAL UNIVERSITY. BELAGAVI. KARNATAKA. INDIA



Ref.No/VTU/Exam/2018-2019/ 1399

STRICTLY CONFIDENTIAL

Date: 14-03-2019

MR.VIKRAM P, Department of MI, DR. T. THIMMAIAH INSTITUTE OF TECHNOLOGY, K.G.F. Sir/Madam,

Sub : Appointment as paper setter for Dec-2018 / Jan-2019 Examinations.

By the direction of the Vice-Chancellor, I am pleased to appoint you as paper setter for the subject with details as under. You are requested to accept the assignment.

Exam: B.E/B.Tech/B.Arch/M.Arch/MBA/MCA/M.Tech

Sem: 5

Subject Code: 10MN54

Course / Branch: MI

Subject Name: Mine Surveying - II

No. of sets: 1

To be submitted before: 03-04-2019

INSTRUCTIONS TO PAPER SETTERS (2010 SCHEME)

- This appointment is assigned a unique ID represented by the barcode accompanied by the ID in human readable form. The first
  page of the manuscript cannot be used for a different subject or by a different faculty member. In case you have to use a different
  first page, write the appointment ID by hand prominently.
- Typed manuscript / scheme will not be accepted. Please write down the questions LEGIBLY.
- Use only 'generally accepted' short forms. (It is difficult to decipher 'S.T.' as 'Show that'.)
- Set eight questions, out of which, the students have to answer five full questions. (Unless otherwise specified).
- . Wherever syllabus is made unitwise consisting of 8 units, ONE FULL question should be set from each unit, (not applicable to MBA).
- Questions shall strictly be from the university prescribed books, covering the entire syllabus. There shall be a maximum of four subdivisions in each question. Please avoid subdivisions, within subdivisions, for the sake of clarity. Wherever applicable, there shall be a numerical problem in each question.
- Provide neat sketches as these figures are scanned directly from the manuscript for final printing. Sketches should be drawn in black ink
  only.
- Explicitly indicate the figure numbers. For example, identify the figure pertaining to Q 2(c) as Fig. Q2 (c) immediately adjacent to it.
- Whenever problems are included, make sure to give all the relevant data from the data handbook, to avoid the issue of handbooks
  / tables / charts etc..
- However, if special charts, data book are required to be given, please explicitly mention the same, in the 'Instruction to the candidates', at top of the Q.P.
- Scrupulously scrutinize the question paper for its completeness (subjectcode, subject title & clarity), missing data / figure / marks allocated / repetition of entire question or part thereof & out of syllabus questions. Read the question paper meticulously and seal it in the appropriate barcode cover enclosed, before sending it to the university.
- Furnish the scheme & solutions, in the enclosed sheet meant for it & seal it in the appropriate cover. Indicate boldly the final answers for all numerical problems.
- A question paper without "Scheme & Solution" is liable for rejection.
- Ensure that the manuscript of the question paper, along with scheme & solution, reaches the undersigned, by Registered post on or before the expiry of the date mentioned above.
- Ensure that you personally destroy the rough draft & other material used to prepare the manuscript. No part of the manuscript or the full version should be retained in any form.
- In case, you are unable to accept the assignment, please return all enclosures to the undersigned by return of post, with valid reasons for not accepting it.

Thanking You,

Yours sincerely,

Registrar (Evaluation)

Encls:

Copy of the syllabus.

3.Inner cover for the manuscript.

5.Inner cover for the scheme & solution.


7.Scheme & solution sheet.

2.Manuscript sheets

4.Outer barcode cover for QP manuscript & scheme.



## ವಿಶ್ವೇಶ್ವರಯ್ಯ ತಾಂತ್ರಿಕ ವಿಶ್ವವಿದ್ಯಾಲಯ, ಬೆಟಗಾವಿ. ಕರ್ನಾಟಕ, ಭಾರತ VISVESVARAYA TECHNOLOGICAL UNIVERSITY, BELAGAVI. KARNATAKA. INDIA



Ref. No/VTU/Exam/2018-2019/ 2046 STRICTLY CONFIDENTIAL Date: 24-09-2019

MR.MAHENDRAN J, Department of MI, DR. T. THIMMAIAH INSTITUTE OF TECHNOLOGY, K.G.F. Sir/Madam,

Sub: Appointment as paper setter for DEC-JAN 2020 EXAMINATIONS.

By the direction of the Vice-Chancellor, I am pleased to appoint you as paper setter for the subject with details as under. You are requested to accept the assignment.

Exam: B.E / B. Tech

Course / Branch: MI

Sem: 7

Subject Name: Mine System Engineering

Subject Code: 15MN751

No. of sets: 1

To be submitted before: 12-10-2019

# INSTRUCTIONS TO PAPER SETTERS (CBCS 2015 SCHEME)

- This appointment is assigned a unique ID represented by the barcode accompanied by the ID in human readable form. The first page of the manuscript cannot be used for a different subject or by a different faculty member. In case you have to use a different first page, write the appointment ID by hand prominently.
- Typed manuscript / scheme will not be accepted. Please write down the questions LEGIBLY.
- Use only 'generally accepted' short forms. (It is difficult to decipher 'S.T.' as 'Show that'.)
- · Set TEN questions, such that TWO questions are set from EACH MODULE.Intra-module questions are to be set such that the questions should cover the entire module and further, should be answerable for the set marks. Each question will carry 16 marks.
- Questions shall be designed such that the Revised Bloom's Taxonomy (RBT) levels as mentioned in the syllabus are assessed.
- · Questions shall strictly be from the university prescribed books, covering the entire syllabus. There shall be a maximum of THREE subdivisions in each question. Please avoid subdivisions, within subdivisions, for the sake of clarity. Wherever applicable, there shall be a numerical problem in each question.
- · Provide neat sketches as these figures are scanned directly from the manuscript for final printing. Sketches should be drawn in black ink only.
- Explicitly indicate the figure numbers. For example, identify the figure pertaining to Q 2(c) as Fig. Q2 (c) immediately adjacent to it.
- . Whenever problems are included, make sure to give all the relevant data from the data handbook, to avoid the issue of handbooks / tables / charts etc...
- · However, if special charts, data book are required to be given, please explicitly mention the same, in the 'Instruction to the candidates', at top of the Q.P.
- · Scrupulously scrutinize the question paper for its completeness (subjectcode, subject title & clarity), missing data / figure / marks allocated / repetition of entire question or part thereof & out of syllabus questions. Read the question paper meticulously and sea it in the appropriate barcode cover enclosed, before sending it to the university.
- · Furnish the scheme & solutions, in the enclosed sheet meant for it & seal it in the appropriate cover. Indicate boldly the final answers for all numerical problems.
- · A question paper without "Scheme & Solution" is liable for rejection.
- · Ensure that the manuscript of the question paper, along with scheme & solution, reaches the undersigned, by Registere post on or before the expiry of the date mentioned above.
- . Ensure that you personally destroy the rough draft & other material used to prepare the manuscript. No part of the manuscript or the full version should be retained in any form.
- . In case, you are unable to accept the assignment, please return all enclosures to the undersigned by return of post, with val reasons for not accepting it.

Thanking You,

Yours sincerely,

Registrar (Evaluation

Encls:

1. Copy of the syllabus.

3.Inner cover for the manuscript.

5.Inner cover for the scheme & solution.

2. Manuscript sheets

4. Outer barcode cover for QP manuscript & scheme.



# ವಿಶ್ವೇಶ್ವರಯ್ಯ ತಾಂತ್ರಕ ವಿಶ್ವವಿದ್ಯಾಲಯ, ಬೆರ್ಟಾವಿ. ಕರ್ನಾಟಕ, ಭಾರತ VISVESVARAYA TECHNOLOGICAL UNIVERSITY, BELAGAVI. KARNATAKA. INDIA



Ref.No/VTU/Exam/2018-2019/2046

## STRICTLY CONFIDENTIAL

Date: 24-09-2019

MR. MAHENDRAN J, Department of MI, DR. T. THIMMAIAH INSTITUTE OF TECHNOLOGY, K.G.F. Sir/Madam.

Sub: Appointment as paper setter for DEC-JAN 2020 EXAMINATIONS.

By the direction of the Vice-Chancellor, I am pleased to appoint you as paper setter for the subject with details as under.

You are requested to accept the assignment.

Exam: B.E/B.Tech

Course / Branch: MI

Sem: 5

Subject Name: Industrial Safety Engineering

Subject Code: 17MN561

No. of sets: 1

To be submitted before: 12-10-2019

# INSTRUCTIONS TO PAPER SETTERS (CBCS 2017 SCHEME)

- This appointment is assigned a unique ID represented by the barcode accompanied by the ID in human readable form. The first page of the manuscript cannot be used for a different subject or by a different faculty member. In case you have to use a different first page, write the appointment ID by hand prominently.
- Typed manuscript / scheme will not be accepted. Please write down the questions LEGIBLY.
- Use only 'generally accepted' short forms. (It is difficult to decipher 'S.T.' as 'Show that'.)
- Set TEN questions, such that TWO questions are set from EACH MODULE. Intra-module questions are to be set such that the questions should cover the entire module and further, should be answerable for the set marks. Each question will carry 20
- Questions shall be designed such that the Revised Bloom's Taxonomy (RBT) levels as mentioned in the syllabus are assessed.
- · Questions shall strictly be from the university prescribed books, covering the entire syllabus. There shall be a maximum of THREE subdivisions in each question. Please avoid subdivisions, within subdivisions, for the sake of clarity. Wherever applicable, there shall be a numerical problem in each question.
- · Provide neat sketches as these figures are scanned directly from the manuscript for final printing. Sketches should be drawn in
- Explicitly indicate the figure numbers. For example, identify the figure pertaining to Q 2(c) as Fig. Q2 (c) immediately adjacent to it.
- . Whenever problems are included, make sure to give all the relevant data from the data handbook, to avoid the issue of
- · However, if special charts, data book are required to be given, please explicitly mention the same, in the 'Instruction to the
- Scrupulously scrutinize the question paper for its completeness (subjectcode, subject title & clarity), missing data / figure / marks allocated / repetition of entire question or part thereof & out of syllabus questions. Read the question paper meticulously and seal it in the appropriate barcode cover enclosed, before sending it to the university.
- · Furnish the scheme & solutions, in the enclosed sheet meant for it & seal it in the appropriate cover. Indicate boldly the final answers for all numerical problems.
- · A question paper without "Scheme & Solution" is liable for rejection.
- · Ensure that the manuscript of the question paper, along with scheme & solution, reaches the undersigned, by Registered post on or before the expiry of the date mentioned above.
- . Ensure that you personally destroy the rough draft & other material used to prepare the manuscript. No part of the manuscript or the full version should be retained in any form.
- . In case, you are unable to accept the assignment, please return all enclosures to the undersigned by return of post, with valid reasons for not accepting it.

Thanking You,

Yours sincerely,

Registrar (Evaluation)

Encis:

1. Copy of the syllabus.

3.Inner cover for the manuscript.

5.Inner cover for the scheme & solution.


7. Scheme & solution sheet.

2. Manuscript sheets

4. Outer barcode cover for QP manuscript & scheme.



# ವಿಶ್ವೇಶ್ವರಯ್ಯ ತಾಂತ್ರಕ ವಿಶ್ವವಿದ್ಯಾಲಯ, ಬೆಳಗಾವಿ. ಕರ್ನಾಟಕ, ಭಾರತ VISVESVARAYA TECHNOLOGICAL UNIVERSITY. BELAGAVI. KARNATAKA. INDIA



Date: 25-09-2019

Ref.No/VTU/Exam/2018-2019/ 2046

STRICTLY CONFIDENTIAL

MR.MAHENDRAN J, Department of MI, DR. T. THIMMAIAH INSTITUTE OF TECHNOLOGY, K.G.F. Sir/Madam,

Sub: Appointment as paper setter for DEC-JAN 2020 EXAMINATIONS.

By the direction of the Vice-Chancellor, I am pleased to appoint you as paper setter for the subject with details as under.

You are requested to accept the assignment.

Exam: B.E / B. Tech

Course / Branch: MI

Sem: 8

Subject Name: Mine Management

Subject Code: 15MN82

No. of sets: 1

To be submitted before: 12-10-2019

INSTRUCTIONS TO PAPER SETTERS (CBCS 2015 SCHEME)

 This appointment is assigned a unique ID represented by the barcode accompanied by the ID in human readable form. The first page of the manuscript cannot be used for a different subject or by a different faculty member. In case you have to use a different first page, write the appointment ID by hand prominently.

Typed manuscript / scheme will not be accepted. Please write down the questions LEGIBLY.

Use only 'generally accepted' short forms. (It is difficult to decipher 'S.T.' as 'Show that'.)

- · Set TEN questions, such that TWO questions are set from EACH MODULE.Intra-module questions are to be set such that the questions should cover the entire module and further, should be answerable for the set marks. Each question will carry 16 marks.
- Questions shall be designed such that the Revised Bloom's Taxonomy (RBT) levels as mentioned in the syllabus are assessed.
- · Questions shall strictly be from the university prescribed books, covering the entire syllabus. There shall be a maximum of THREE subdivisions in each question. Please avoid subdivisions, within subdivisions, for the sake of clarity. Wherever applicable, there shall be a numerical problem in each question.
- · Provide neat sketches as these figures are scanned directly from the manuscript for final printing. Sketches should be drawn in black ink only.
- . Explicitly indicate the figure numbers. For example, identify the figure pertaining to Q 2(c) as Fig. Q2 (c) immediately adjacent to it.
- . Whenever problems are included, make sure to give all the relevant data from the data handbook, to avoid the issue of handbooks / tables / charts etc...
- . However, if special charts, data book are required to be given, please explicitly mention the same, in the 'Instruction to the candidates', at top of the Q.P.
- · Scrupulously scrutinize the question paper for its completeness (subject code, subject title & clarity), missing data / figure / marks allocated / repetition of entire question or part thereof & out of syllabus questions. Read the question paper meticulously and seal it in the appropriate barcode cover enclosed, before sending it to the university.
- · Furnish the scheme & solutions, in the enclosed sheet meant for it & seal it in the appropriate cover. Indicate boldly the final answers for all numerical problems.
- A question paper without "Scheme & Solution" is liable for rejection.
- · Ensure that the manuscript of the question paper, along with scheme & solution, reaches the undersigned, by Registered post on or before the expiry of the date mentioned above.
- . Ensure that you personally destroy the rough draft & other material used to prepare the manuscript. No part of the manuscript or the full version should be retained in any form.
- . In case, you are unable to accept the assignment, please return all enclosures to the undersigned by return of post, with valid reasons for not accepting it.

Thanking You,

Yours sincerely,

Registrar (Evaluation)

Scanned with CamScanner

Encis:

1. Copy of the syllabus.

3.Inner cover for the manuscript.

5.Inner cover for the scheme & solution.

7. Scheme & solution sheet.

2. Manuscript sheets

4. Outer barcode cover for QP manuscript & scheme.



## ವಿಶ್ವೇಶ್ವರಯ್ಯ ತಾಂತ್ರಿಕ ವಿಶ್ವವಿದ್ಯಾಲಯ, ಬೆಟಗಾವಿ. ಕರ್ನಾಟಕ. ಭಾರತ VISVESVARAYA TECHNOLOGICAL UNIVERSITY, BELAGAVI, KARNATAKA, INDIA



Ref.No/VTU/Exam/2018-2019/ 13 99

## STRICTLY CONFIDENTIAL

Date: 14-03-2019

MR.MAHENDRAN J, Department of MI, DR. T. THIMMAIAH INSTITUTE OF TECHNOLOGY, K.G.F. Sir/Madam,

Sub: Appointment as paper setter for Dec-2018 / Jan-2019 Examinations.

By the direction of the Vice-Chancellor, I am pleased to appoint you as paper setter for the subject with details as under. You are requested to accept the assignment.

Exam: B.E / B.Tech

Course / Branch: MI

Sem: 7

Subject Name: Mine System Engineering

Subject Code: 15MN751

No. of sets: 1

To be submitted before: 03-04-2019

## INSTRUCTIONS TO PAPER SETTERS (CBCS 2015 SCHEME)

- · This appointment is assigned a unique ID represented by the barcode accompanied by the ID in human readable form. The first page of the manuscript cannot be used for a different subject or by a different faculty member. In case you have to use a different first page, write the appointment ID by hand prominently.
- Typed manuscript / scheme will not be accepted. Please write down the questions LEGIBLY.
- Use only 'generally accepted' short forms. (It is difficult to decipher 'S.T.' as 'Show that'.)
- · Set TEN questions, such that TWO questions are set from EACH MODULE.Intra-module questions are to be set such that the questions should cover the entire module and further, should be answerable for the set marks. Each question will carry 16 marks.
- Questions shall be designed such that the Revised Bloom's Taxonomy (RBT) levels as mentioned in the syllabus are assessed.
- · Questions shall strictly be from the university prescribed books, covering the entire syllabus. There shall be a maximum of THREE subdivisions in each question. Please avoid subdivisions, within subdivisions, for the sake of clarity. Wherever applicable, there shall be a numerical problem in each question.
- · Provide neat sketches as these figures are scanned directly from the manuscript for final printing. Sketches should be drawn in black ink only.
- Explicitly indicate the figure numbers. For example, identify the figure pertaining to Q 2(c) as Fig. O2 (c) immediately adjacent to it.
- · Whenever problems are included, make sure to give ail the relevant data from the data handbook, to avoid the issue of handbooks / tables / charts etc...
- · However, if special charts, data book are required to be given, please explicitly mention the same, in the 'Instruction to the candidates', at top of the Q.P.
- · Scrupulously scrutinize the question paper for its completeness (subject code, subject title & clarity), missing data / figure / marks allocated / repetition of entire question or part thereof & out of syllabus questions. Read the question paper meticulously and seal it in the appropriate barcode cover enclosed, before sending it to the university.
- Furnish the scheme & solutions, in the enclosed sheet meant for it & seal it in the appropriate cover. Indicate boldly the final answers for all numerical problems.
- A question paper without "Scheme & Solution" is liable for rejection.
- . Ensure that the manuscript of the question paper, along with scheme & solution, reaches the undersigned, by Registered post on or before the expiry of the date mentioned above.
- . Ensure that you personally destroy the rough draft & other material used to prepare the manuscript. No part of the manuscript or the full version should be retained in any form.
- . In case, you are unable to accept the assignment, please return all enclosures to the undersigned by return of post, with valid reasons for not accepting it.

Thanking You,

Yours sincerely,

Scanned with CamScanne

Registrar (Evaluation)

Encls:

1. Copy of the syllabus.

3.Inner cover for the manuscript.

5.Inner cover for the scheme & solution.


7. Scheme & solution sheet.

2. Manuscript sheets

4. Outer barcode cover for QP manuscript & scheme.



## ವಿಶ್ವೇಶ್ವರಯ್ಯ ತಾಂತ್ರಿಕ ವಿಶ್ವವಿದ್ಯಾಲಯ, ಬೆಳಗಾವಿ. ಕರ್ನಾಟಕ. ಭಾರತ VISVESVARAYA TECHNOLOGICAL UNIVERSITY, BELAGAVI, KARNATAKA, INDIA



Ref.No/VTU/Exam/2018-2019/818

## STRICTLY CONFIDENTIAL

Date: 11-10-2018

MR.MAHENDRAN J, Departmet of MI, DR. T. THIMMAIAH INSTITUTE OF TECHNOLOGY, K.G.F. Sir/Madam,

Sub: Appointment as paper setter for Dec-2018 / Jan-2019 Examinations.

By the direction of the Vice-Chancellor, I am pleased to appoint you as paper setter for the subject with details as under. You are requested to accept the assignment.

Exam: B.E / B.Tech

Course / Branch: MI

Sem: 7

Subject Name: Mine System Engineering

Subject Code: 15MN751

No. of sets: 1

To be submitted before: 30-10-2018

INSTRUCTIONS TO PAPER SETTERS (CBCS 2015 SCHEME)

- This appointment is assigned a unique ID represented by the barcode accompanied by the ID in human readable form. The first page of the manuscript cannot be used for a different subject or by a different faculty member. In case you have to use a different first page, write the appointment ID by hand prominently.
- Typed manuscript / scheme will not be accepted. Please write down the questions LEGIBLY.
- . Use only 'generally accepted' short forms. (It is difficult to decipher 'S.T.' as 'Show that'.)
- · Set TEN questions, such that TWO questions are set from EACH MODULE.Intra-module questions are to be set such that the questions should cover the entire module and further, should be answerable for the set marks. Each question will carry 16 marks.
- Questions shall be designed such that the Revised Bloom's Taxonomy (RBT) levels as mentioned in the syllabus are assessed.
- · Questions shall strictly be from the university prescribed books, covering the entire syllabus. There shall be a maximum of THREE subdivisions in each question. Please avoid subdivisions, within subdivisions, for the sake of clarity. Wherever applicable, there shall be a numerical problem in each question.
- · Provide neat sketches as these figures are scanned directly from the manuscript for final printing. Sketches should be drawn in black ink only.
- · Explicitly indicate the figure numbers. For example, identify the figure pertaining to Q 2(c) as Fig. Q2 (c) immediately adjacent to it.
- . Whenever problems are included, make sure to give all the relevant data from the data handbook, to avoid the issue of handbooks / tables / charts etc...
- · However, if special charts, data book are required to be given, please explicitly mention the same, in the ' Instruction to the candidates', at top of the Q.P.
- · Scrupulously scrutinize the question paper for its completeness (subject, code, subject title & clarity), missing data / figure / marks allocated / repetition of entire question or part thereof & out of syllabus questions. Read the question paper meticulously and seal it in the appropriate barcode cover enclosed, before sending it to the university.
- · Furnish the scheme & solutions, in the enclosed sheets meant for it & seal it in the appropriate cover. Indicate boldly the final answers for all numerical problems.
- · A question paper without "Scheme & Solution" is liable for rejection.
- · Ensure that the manuscript of the question paper, along with scheme & solution, reaches the undersigned, by Registered post on or before the expiry of the date mentioned above.
- · Ensure that you personally destroy the rough draft & other material used to prepare the manuscript. No part of the manuscript or the full version should be retained in any form.
- . In case, you are unable to accept the assignment, please return all enclosures to the undersigned by return of post, with valid reasons for not accepting it.

Thanking You,

Yours sincerely,

Registrar (Evaluation)

Scanned with CamScanne

Encis:

1. Copy of the syllabus.

3.Inner cover for the manuscript.

5.Inner cover for the scheme & solution.

7. Scheme & solution sheet.

2. Manuscript sheets

4. Outer barcode cover for QP manuscript & scheme.



## Visvesvaraya Technological University

|                          | Delagavi, | Karnataka _ 590 0  | 18         |
|--------------------------|-----------|--|------------|
| Ref.No/VTU/Exam/2017-18/ | 2620      | The state of the s |            |
|                          | 2020      |  | Date: 11 0 |

| D. 1. 1 VS42000 0 | STRICTLY CONFIDENTIAL | Date: 11 6 FEB 2018 |
|-------------------|-----------------------|---------------------|
| Sir / Madam,      | Ochy Church           | Dr. T.T.I.T. K.CF   |

Sub: Appointment as paper setter for Jan-Feb / June-July 20.1& Examinations.

By the direction of the Vice-Chancellor, I am pleased to appoint you as paper setter for the subject with details as under. You are requested to accept the assignment. Exam: B.E./B.Tech

Sem: It Sub: Mine Environment & ventitation Engineer Sub Code: 15MN51 No. of sets: One To be submitted before: 110MAR 20

### INSTRUCTIONS TO PAPER SETTERS (CBCS SCHEME)

Typed manuscript / scheme will not be accepted. Please write down the questions LEGIBLY.

Use only 'generally accepted' short forms. (It is difficult to decipher 'S.T.' as 'Show that'.)

Set TEN questions, such that TWO questions are set from EACH MODULE.Intra-module questions are to be set such that the questions should cover the entire module and further, should be answerable for the set marks. Each question will carry 16 marks.

Questions shall be designed such that the Revised Bloom's Taxonomy (RBT) lavels as mentioned in the

syllabus are assessed. (Applicable to Question papers of 3rd Sem onwards)

Questions shall strictly be from the university prescribed books, covering the entire syllabus. There shall be a maximum of THREE subdivisions in each question. Please avoid subdivisions, with in subdivisions, for the sake of clarity. Wherever applicable, there shall be a numerical problem in each question.

Provide neat sketches as these figures are scanned directly from the manuscript for final printing. Sketches

should be drawn in black ink only.

Explicitly indicate the figure numbers. For example, identify the figure pertaining to Q 2(c) as Fig. Q2 (c) immediately adjacent to it.

Whenever problems are included, make sure to give all the relevant data from the data handbook, to avoid the issue of handbooks / tables / charts etc..

However, if special charts, data book are required to be given, please explicitly mention the same, in the

'Instruction to the candidates', at top of the Q.P.

- Scrupulously scrutinize the question paper for its completeness (subject, code, subject title & clarity), missing data / figure / marks allocated / repetition of entire question or part thereof & out of syllabus questions. Read the question paper meticulously and seal it in the appropriate cover enclosed, before sending it to the
- Furnish the scheme & solutions, in the enclosed booklet meant for it & seal it in the appropriate cover. Indicate boldly the final answers for all numerical problems.

A question paper without "Scheme & Solution" is liable for rejection.

Ensure that the manuscript of the question paper, along with scheme & solution, reaches the undersigned, by Registered post on or before the expiry of the date mentioned above.

Ensure that you personally destroy the rough draft & other material used to prepare the manuscript. No part of the manuscript or the full version should be retained in any form.

In case, by any chance, you are unable to accept the assignment, please return all enclosures to the undersigned by return of post, with valid reasons for not accepting it.

Thanking you,

Registrar (Evaluation)

Encis:

1. Copy of the syllabus

Manuscript sheets

5. Outer cover for QP manuscript & scheme

7. Remuneration bill

2. Previous QP / model QP

4. Inner cover for the manuscript

6. Inner cover for the scheme & solution

8. Scheme & solution format

P.T.O.



## Visvesvaraya Technological University

|                            | Belagavi, Karnataka – 590 018 |   |
|----------------------------|-------------------------------|---|
| Ref.No/VTU/Exam/2017-18/ 9 |                               | I |

Date: 1 6 FEB 2018

| 0 0             | STRICTLY CONFIDENTIAL |                |
|-----------------|-----------------------|----------------|
| Prod. P. Vikram | Dept of MN            | DX. TITT 160.0 |
| Si (Nadam       |                       | ሳተለው           |
| Sir / Madam,    | U                     |                |

Sub : Appointment as paper setter for Jan-Felr/ June-July 20.J.S. Examinations.

By the direction of the Vice-Chancellor, I am pleased to appoint you as paper setter for the subject with details as under. You are requested to accept the assignment.

Exam: B.E/B. Tech

Sem: T. Sub: Mine Sunveying -II

Sub Code: 15 MN 53 No. of sets: NO.C. To be submitted before: 10 MAR 2018

#### INSTRUCTIONS TO PAPER SETTERS (CBCS SCHEME)

- Typed manuscript / scheme will not be accepted. Please write down the questions LEGIBLY.
- Use only 'generally accepted' short forms. (It is difficult to decipher 'S.T.' as 'Show that'.)
- Set TEN questions, such that TWO questions are set from EACH MODULE.Intra-module questions are to be set such that the questions should cover the entire module and further, should be answerable for the set marks. Each question will carry 16 marks.
- Questions shall be designed such that the Revised Bloom's Taxonomy (RBT) lavels as mentioned in the syllabus are assessed. (Applicable to Question papers of 3<sup>rd</sup> Sem onwards)
- Questions shall strictly be from the university prescribed books, covering the entire syllabus. There shall
  be a maximum of THREE subdivisions in each question. Please avoid subdivisions, with in subdivisions,
  for the sake of clarity. Wherever applicable, there shall be a numerical problem in each question.
- Provide neat sketches as these figures are scanned directly from the manuscript for final printing. Sketches should be drawn in black ink only.
- Explicitly indicate the figure numbers. For example, identify the figure pertaining to Q 2(c) as Fig. Q2 (c) immediately adjacent to it.
- Whenever problems are included, make sure to give all the relevant data from the data handbook, to
  avoid the issue of handbooks / tables / charts etc..
- However, if special charts, data book are required to be given, please explicitly mention the same, in the 'Instruction to the candidates', at top of the Q.P.
- Scrupulously scrutinize the question paper for its completeness (subject, code, subject title & clarity), missing
  data / figure / marks allocated / repetition of entire question or part thereof & out of syllabus questions. Read
  the question paper meticulously and seal it in the appropriate cover enclosed, before sending it to the
  university.
- Furnish the scheme & solutions, in the enclosed booklet meant for it & seal it in the appropriate cover.
   Indicate boldly the final answers for all numerical problems.
- A question paper without "Scheme & Solution" is liable for rejection.
- Ensure that the manuscript of the question paper, along with scheme & solution, reaches the undersigned, by Registered post on or before the expiry of the date mentioned above.
- Ensure that you personally destroy the rough draft & other material used to prepare the manuscript. No part of
  the manuscript or the full version should be retained in any form.
- In case, by any chance, you are unable to accept the assignment, please return all enclosures to the
  undersigned by return of post, with valid reasons for not accepting it.

Thanking you,

Yours faithfully,

Registrar (Evaluation)

Encis:

- Copy of the syllabus
- 3. Manuscript sheets
- 5. Outer cover for QP manuscript & scheme
- 7. Remuneration bill

2. Previous QP / model QP

- 4. Inner cover for the manuscript
- 6. Inner cover for the scheme & solution
- Scheme & solution format

P.T.O.



#### ವಿಶ್ವೇಶ್ವರಯ್ಯ ತಾಂತ್ರಿಕ ವಿಶ್ವವಿದ್ಯಾಲಯ, ಬೆಳಗಾವಿ. ಕರ್ನಾಚಕ. ಭಾರತ VISVESVARAYA TECHNOLOGICAL UNIVERSITY, BELAGAVI. KARNATAKA. INDIA



Ref.No/VTU/Exam/2018-2019/ 2 2 3 3

STRICTLY CONFIDENTIAL

Date: 23-09-2019

MR.BHUVANENDHIRAN, Department of EC, DR. T. THIMMAIAH INSTITUTE OF TECHNOLOGY, K.G.F., Sir/Madam,

Sub: Appointment as paper setter for June / July-2019 Examinations.

By the direction of the Vice-Chancellor, I am pleased to appoint you as paper setter for the subject with details as under. You are requested to accept the assignment.

Exam: B.E / B.Tech

Course / Branch: EC

Sem: <u>5</u>

Subject Name: Automotive Electronics

Subject Code: 17EC561

No. of sets: 1

To be submitted before: 10-10-2019

INSTRUCTIONS TO PAPER SETTERS (CBCS 2017 SCHEME)

- This appointment is assigned a unique ID represented by the barcode accompanied by the ID in human readable form.
   The first page of the manuscript cannot be used for a different subject or by a different faculty member. In case you have to use a different first page, write the appointment ID by hand prominently.
- Typed manuscript / scheme will not be accepted. Please write down the questions LEGIBLY.
- Use only 'generally accepted' short forms. (It is difficult to decipher 'S.T.' as 'Show that'.)
- Set TEN questions, such that TWO questions are set from EACH MODULE. Intra-module questions are to be set such that the
  questions should cover the entire module and further, should be answerable for the set marks. Each question will carry 20
  marks.
- Questions shall be designed such that the Revised Bloom's Taxonomy (RBT) levels as mentioned in the syllabus are assessed.
- Questions shall strictly be from the university prescribed books, covering the entire syllabus. There shall be a maximum of THREE subdivisions in each question. Please avoid subdivisions, within subdivisions, for the sake of clarity. Wherever applicable, there shall be a numerical problem in each question.
- Provide neat sketches as these figures are scanned directly from the manuscript for final printing. Sketches should be drawn in black ink only.
- Explicitly indicate the figure numbers. For example, identify the figure pertaining to Q 2(c) as Fig. Q2 (c) immediately adjacent to it.
- Whenever problems are included, make sure to give all the relevant data from the data handbook, to avoid the issue of handbooks / tables / charts etc..
- However, if special charts, data book are required to be given, please explicitly mention the same, in the 'Instruction to the candidates', at top of the Q.P.
- Scrupulously scrutinize the question paper for its completeness (subjectcode, subject title & clarity), missing data / figure / marks allocated / repetition of entire question or part thereof & out of syllabus questions. Read the question paper meticulously and seal it in the appropriate barcode cover enclosed, before sending it to the university.
- Furnish the scheme & solutions, in the enclosed sheet meant for it & seal it in the appropriate cover. Indicate boldly the final
  answers for all numerical problems.
- A question paper without "Scheme & Solution" is liable for rejection.
- Ensure that the manuscript of the question paper, along with scheme & solution, reaches the undersigned, by Registered
  post on or before the expiry of the date mentioned above.
- Ensure that you personally destroy the rough draft & other material used to prepare the manuscript. No part of the manuscript or the full version should be retained in any form.
- In case, you are unable to accept the assignment, please return all enclosures to the undersigned by return of post, with valid reasons for not accepting it.

Thanking You,

Yours sincerely,

Encls:

1.Copy of the syllabus.

3.Inner cover for the manuscript.

5.Inner cover for the scheme & solution.

7.Scheme & solution sheet.

2.Manuscript sheets

4.Outer barcode cover for QP manuscript & scheme



#### ವಿಶ್ವೇಶ್ವರಯ್ಯ ತಾಂತ್ರಿಕ ವಿಶ್ವವಿದ್ಯಾಲಯ, ಬೆಳಗಾವಿ. ಕರ್ನಾಚಕ. ಭಾರತ VISVESVARAYA TECHNOLOGICAL UNIVERSITY, BELAGAVI. KARNATAKA. INDIA



Ref.No/VTU/Exam/2018-2019/ 2 2 3 3

STRICTLY CONFIDENTIAL

Date: 23-09-2019

MR.BHUVANENDHIRAN, Department of EC, DR. T. THIMMAIAH INSTITUTE OF TECHNOLOGY, K.G.F., Sir/Madam,

Sub: Appointment as paper setter for June / July-2019 Examinations.

By the direction of the Vice-Chancellor, I am pleased to appoint you as paper setter for the subject with details as under. You are requested to accept the assignment.

Exam: B.E / B.Tech

Course / Branch: EC

Sem: <u>5</u>

Subject Name: Automotive Electronics

Subject Code: 17EC561

No. of sets: 1

To be submitted before: 10-10-2019

INSTRUCTIONS TO PAPER SETTERS (CBCS 2017 SCHEME)

- This appointment is assigned a unique ID represented by the barcode accompanied by the ID in human readable form.
   The first page of the manuscript cannot be used for a different subject or by a different faculty member. In case you have to use a different first page, write the appointment ID by hand prominently.
- Typed manuscript / scheme will not be accepted. Please write down the questions LEGIBLY.
- Use only 'generally accepted' short forms. (It is difficult to decipher 'S.T.' as 'Show that'.)
- Set TEN questions, such that TWO questions are set from EACH MODULE. Intra-module questions are to be set such that the
  questions should cover the entire module and further, should be answerable for the set marks. Each question will carry 20
  marks.
- Questions shall be designed such that the Revised Bloom's Taxonomy (RBT) levels as mentioned in the syllabus are assessed.
- Questions shall strictly be from the university prescribed books, covering the entire syllabus. There shall be a maximum of THREE subdivisions in each question. Please avoid subdivisions, within subdivisions, for the sake of clarity. Wherever applicable, there shall be a numerical problem in each question.
- Provide neat sketches as these figures are scanned directly from the manuscript for final printing. Sketches should be drawn in black ink only.
- Explicitly indicate the figure numbers. For example, identify the figure pertaining to Q 2(c) as Fig. Q2 (c) immediately adjacent to it.
- Whenever problems are included, make sure to give all the relevant data from the data handbook, to avoid the issue of handbooks / tables / charts etc..
- However, if special charts, data book are required to be given, please explicitly mention the same, in the 'Instruction to the candidates', at top of the Q.P.
- Scrupulously scrutinize the question paper for its completeness (subjectcode, subject title & clarity), missing data / figure / marks allocated / repetition of entire question or part thereof & out of syllabus questions. Read the question paper meticulously and seal it in the appropriate barcode cover enclosed, before sending it to the university.
- Furnish the scheme & solutions, in the enclosed sheet meant for it & seal it in the appropriate cover. Indicate boldly the final
  answers for all numerical problems.
- A question paper without "Scheme & Solution" is liable for rejection.
- Ensure that the manuscript of the question paper, along with scheme & solution, reaches the undersigned, by Registered
  post on or before the expiry of the date mentioned above.
- Ensure that you personally destroy the rough draft & other material used to prepare the manuscript. No part of the manuscript or the full version should be retained in any form.
- In case, you are unable to accept the assignment, please return all enclosures to the undersigned by return of post, with valid reasons for not accepting it.

Thanking You,

Yours sincerely,

Encls:

1.Copy of the syllabus.

3.Inner cover for the manuscript.

5.Inner cover for the scheme & solution.

7.Scheme & solution sheet.

2.Manuscript sheets

4.Outer barcode cover for QP manuscript & scheme